

Lane County

Tax Distribution Detail

For September 1 - 30, 2019

Funds Distributed on October 11, 2019





To all Lane County Taxing Districts:

Below is a summary, and detailed documents, showing the amount paid to your district either by LGP deposit or by ACH on October 11, 2019 for taxes collected 9/1/19 through 9/30/19. This includes the Home for Good (Formerly known as HACSA) distribution, interest income, under \$10 overpayments, and long/short payments.

The summary sheets are in alphabetical order however you may notice we have combined information for those of you who collect for multiple districts.

To find your detailed Fund Revenue Distribution sheet(s), please do a search (**Ctrl+F**) for your specific identifying fund-code located to the left of your district name. If you need to search for multiple districts, utilize Adobe's prior screen navigation keyboard shortcut (**Alt + Left Arrow**) which acts as a browser "back" button.

These reports are also available on our website at https://lanecounty.org/cms/One.aspx?portalId=3585881&pageId=4082568. If you have any questions please contact Andrew Bemiller at andrew.bemiller@co.lane.or.us or Crystal Nevins at crystal.nevins@co.lane.or.us.

^{*}Please note: Since early 2017, Lane County has posted all tax distribution reports online. Please note that Lane County will no longer be providing year end summary reports. All distribution information will be available at our website anytime. Please contact us if you need any assistance navigating to our website or obtaining your districts detailed information.



Fund-Code	District Name	Tax Distribution	CG UR Taxes	Interest Income	<u>In Lieu of Tax -</u> HACSA	Overpayments under \$10.00	Long/Short Payments	Total
45-4114	Alsea School District 7J	20.62		0.10	<u> </u>	-	0.03	20.75
60-6004	Bailey Spencer Rural Fire Protection District	283.42	-	1.49	-	0.01	0.40	285.32
45-4052	Bethel School District 52	36,591.56	_	170.14	663.53	1.46	45.79	37,472.48
47-4521	Bethel School District 52 Bond	7,846.86	-	52.66	202.33	0.45	14.17	8,116.47
45-4090	Blachly School District	640.24	-	3.16	-	0.03	0.85	644.28
67-6705	Blue River Water District	44.69	-	0.24	-	-	0.07	45.00
50-5005	City of Coburg	1,369.76	-	7.52	-	0.06	2.02	1,379.36
50-5006	Coburg Urban Renewal	746.58	-	4.18	-	0.04	1.13	751.93
50-5010	City of Cottage Grove	9,623.66	0.12	50.08	4,241.60	0.43	13.48	13,929.37
50-5015	City of Creswell	2,048.36	-	10.80	915.00	0.09	2.91	2,977.16
50-5030	City of Eugene	248,917.05	-	1,317.39	29,569.57	11.32	354.55	280,169.88
50-5031	Eugene Urban Renewal Downtown	4,913.64	-	26.88	651.43	0.23	7.23	5,599.41
50-5033	Eugene Urban Renewal Riverfront	4,349.61	-	24.93	609.64	0.21	6.71	4,991.10
50-5036	Eugene Tax 13	0.01	-	-	-	-	-	0.01
50-5038	Eugene TD93-06	0.01	-	-	-	-	-	0.01
50-5035	City of Florence	5,707.02	-	29.17	975.57	0.25	7.85	6,719.86
50-5040	City of Junction City	5,351.52	-	28.49	2,947.81	0.24	7.67	8,335.73
50-5045	City of Lowell	297.64	-	1.54	-	0.01	0.41	299.60
50-5050	City of Oakridge	2,187.91	-	11.24	-	0.10	3.03	2,202.28
50-5055	City of Springfield	64,880.16	-	335.83	22,130.87	2.88	90.38	87,440.12
50-5057	Glenwood Urban Renewal Dist.	1,989.36	-	10.87	5,264.31	0.09	2.93	7,267.56
50-5056	Springfield Downtown UR	1,214.94	-	8.11	549.02	0.07	2.18	1,774.32
81-8101	Lane County Metropolitan WW Ser District	0.89	-	-	-	-	-	0.89
50-5060	City of Veneta	3,282.43	-	17.13	2,840.84	0.15	4.61	6,145.16
50-5065	City of Westfir	267.17	-	1.36	-	0.01	0.37	268.91
60-6008	Coburg Rural Fire Protection District	1,169.78	-	6.75	-	0.06	1.82	1,178.41
62-6008	Coburg RFPD - Bond	71.14	-	-	-	-	-	71.14
45-4040	Creswell School District 40	11,225.98	-	53.27	2,405.31	0.46	14.34	13,699.36
67-6707	Creswell Water Control District	1.72	-	0.01	-	-	-	1.73
45-4066	Crow-Applegate-Lorane School District 66	3,322.30	-	17.95	-	0.15	4.83	3,345.23
05-0000	Lane Education Service District	15,360.36	-	76.67	2,038.83	0.66	20.63	17,497.15
45-4071	Lowell School District 71	2,664.08	-	14.99	-	0.13	4.03	2,683.23
45-4079	Marcola School District 79J	2,534.54	-	13.26	-	0.11	3.57	2,551.48
68-9010	Dearborn Island Water Control	12.73	-	0.05	-	-	0.01	12.79
60-6020	Dexter Rural Fire Protection District	722.81	-	3.73	-	0.03	1.00	727.57
74-0000	Dexter Sanitary Dist.	18.15	-	0.12	-	-	0.03	18.30
60-6028	Eugene Rural Fire Protection District	772.46	-	4.09	-	0.04	1.10	777.69
45-4004	Eugene School District 4J	234,548.73	-	1,191.18	27,850.18	10.23	320.59	263,920.91



Fund-Code	<u>District Name</u>	Tax Distribution	CG UR Taxes	Interest Income	In Lieu of Tax - HACSA	Overpayments under \$10.00	Long/Short Payments	<u>Total</u>
69-6925	Fern Ridge Library District	1,302.46	-	7.21	378.90	0.06	1.94	1,690.57
45-4028	Fern Ridge School District 28J	13,521.15	-	67.47	3,432.08	0.58	18.16	17,039.44
68-6830	Fertile District Improvement	3.24	-	0.02	-	-	-	3.26
67-6710	Glenwood Water District	392.51	-	1.94	-	0.02	0.52	394.99
60-6032 60-6048	Goshen Rural Fire Protection District Pleasant Hill Rural Fire Protection District	1,372.76 809.57	-	7.12 4.18		0.06 0.04	1.92 1.13	1,381.86 814.92
45-4155 45-4055	Harrisburg School District 7 Harrisburg School District/Wyatt	485.86 0.03	-	2.44	-	0.02	0.66	488.98 0.03
60-6034	Hazeldell Fire District	314.28	-	1.67	-	0.01	0.45	316.41
67-6715	Heceta Water District	52.42	-	-	-	-	-	52.42
60-6036	Junction City Rural Fire Protection District	2,739.21	-	13.99	772.69	0.12	3.76	3,529.77
45-4069	Junction City School District 69	13,729.30	-	73.71	2,983.07	0.63	19.84	16,806.55
68-6835 68-6836	Junction City Water Control District Junction City Water Control District-SPECIAL	540.45 75.06	-	2.91 0.40		0.03	0.78 0.11	544.17 75.57
60-6039	Lake Creek Rural Fire Protection District	243.93	-	1.24	-	0.01	0.33	245.51
48-4180	Lane Community College	58,559.15	0.01	292.29	7,768.16	2.51	78.67	66,700.79
24-1789 24-1900	LANE COUNTY General Fund LANE COUNTY General Fund (Late file penalty)	89,422.02 680.28	0.02	448.50	11,681.15	3.85	120.71	101,676.25 680.28
290-170 36-1706	Lane County Local Option Lane County General Obligation Bonds	33,719.08 1,057.18	-	180.61	4,840.40	1.55	48.61	38,790.25 1,057.18
56-0001 24-0109	CAFR Interest Tier 1&2 Lane County Misc Fees	87,264.41 181,064.54				-		87,264.41 181,064.54
242-576	Lane County Ext Svc Local Option - OSU	779.89	-	5.26	141.04	0.05	1.42	927.66
60-6040 60-6030	Lane Fire Authority Lane County Fire District #1	7,432.12 1,964.11	-	49.34	972.33	0.42	13.28	8,467.49 1,964.11
69-6950	Lane Library District	854.42	-	4.49	202.15	0.04	1.21	1,062.31
45-4143 45-4165	Lincoln County School District 143 Lincoln County School District 165	525.20 0.01	-	2.60	-	0.02	0.70	528.52 0.01
45-4170	Linn-Benton-Lincoln ESD	62.97	-	0.31	-	-	0.08	63.36
60-6042	Lorane Rural Fire Protection District 232.23 - 1.14 -		0.01	0.31	233.69			
60-6044	Lowell Rural Fire Protection District	974.31	-	5.10	-	0.04	1.37	980.82



Fund-Code	District Name	Tax Distribution	CG UR Taxes	Interest Income	In Lieu of Tax - HACSA	Overpayments under \$10.00	Long/Short Payments	Total
57-0000	Manufactured Structure Ombudsman Fee	102.70	-	0.50	-	-	0.13	103.33
60-6060	Mapleton Fire Department	233.01	-	0.97	-	0.01	0.26	234.25
45-4032	Mapleton School District 32	1,699.95	-	8.96	-	0.08	2.41	1,711.40
67-6725	Marcola Water District	23.66	-	0.13	-	-	0.03	23.82
60-6072	McKenzie Fire & Rescue	2,990.99	-	15.55	-	0.13	4.18	3,010.85
62-6072	McKenzie RFPD - Bond	0.01	-	-	-	-	-	0.01
67-6727	McKenzie Palisades Water Supply Corp	12.35	-	0.07	-	-	0.02	12.44
45-4068	McKenzie School District 68	4,490.98	-	19.15	-	0.16	5.15	4,515.44
60-6045	Mohawk Valley Rural Fire Protection District	1,445.26	-	8.33	-	0.07	2.24	1,455.90
60-6046	Monroe Rural Fire Protection District	64.18	-	0.33	-	-	0.09	64.60
45-4102	Monroe School District 1J	164.93	-	1.01	-	0.01	0.27	166.22
64-0000	Noti Lighting	0.90	-	-	-	-	-	0.90
45-4076	Oakridge School District 76	3,291.46	-	16.26	-	0.14	4.38	3,312.24
55-0000	Oregon Dept. of Forestry	529.54	-	3.03	-	0.03	0.82	533.42
55-0001	Oregon Dept. of Forestry	599.97	-	3.67	-	0.03	0.99	604.66
55-0002 55-0003	Oregon Dept. of Forestry Oregon Dept. of Forestry	905.25 1,165.41	-	4.43 5.87	-	0.04 0.05	1.19 1.58	910.91
45-4001	Pleasant Hill School District 1	8,999.19	-	45.77	-	0.39	12.32	9,057.67
75-0000	Port of Siuslaw	651.46	<u>-</u>	3.37	47.56	0.03	0.91	703.33
67-6735	Rainbow Water & Fire District	3,026.72	<u>-</u>	15.49	161.72	0.13	4.17	3,208.23
70-7010	River Road Park & Rec District	3,987.84	<u>-</u>	20.41	342.94	0.18	5.49	4,356.86
68-6845	River Road Water Control Subdistrict 1	27.06	<u>-</u>	0.14	-	-	0.04	27.24
67-6740	River Road Water District	2,054.74	<u>-</u>	10.66	159.07	0.09	2.87	2,227.43
60-6052	Santa Clara Rural Fire Protection District	2,130.98	<u>-</u>	11.17	61.64	0.10	3.01	2,206.90
67-6900	Shangri La Water District	110.42	<u>-</u>	0.57	-	-	0.15	111.14
69-6975	Siuslaw Public Library District	2,001.23	<u>-</u>	10.37	166.50	0.09	2.79	2,180.98
60-6056	Siuslaw Rural Fire Protection District	3,924.82	<u>-</u>	20.71	367.18	0.18	5.57	4,318.46
45-4097	Siuslaw School District 97J	21,564.36	<u>-</u>	106.65	1,788.26	0.92	28.70	23,488.89
60-6065	South Lane Co. Fire & Rescue	6,982.34	0.02	38.19	1,656.50	0.33	10.28	8,687.66
60-6064	South Lane Co. Fire Protection District	0.38	-	-	-	-	-	0.38
60-6012	South Lane Co. Fire & Rescue(Creswell RFPD)	0.28	-	-	-	-	-	0.28
45-4045	South Lane School District 45J	20,812.35	0.11	104.20	3,814.54	0.90	28.04	24,760.14
45-4019	Springfield School District 19	70,359.21	-	349.75	19,135.37	3.00	94.13	89,941.46
60-6068	Swisshome Deadwood Rural Fire Protection District	121.78	-	0.63	-	0.01	0.17	122.59
60-6075	Upper McKenzie Rural Fire Protection District	487.63	-	2.50	-	0.02	0.67	490.82
50-5043	Urban Renewal-City of Florence	925.84	-	5.48	183.66	0.05	1.48	1,116.51
50-5061	Veneta Urban Renewal Agency	1,499.45	-	7.66	1,271.49	0.07	2.06	2,780.73

PUBLIC SERVICE BUILDING / 125 EAST 8TH AVENUE / EUGENE, OR 97401 / (541) 682-4199 / FAX (541) 682-6743



					In Lieu of Tax -	Overpayments	Long/Short	
Fund-Code	<u>District Name</u>	Tax Distribution	CG UR Taxes	Interest Income	HACSA	under \$10.00	Payments	Total
65-0000	Western Lane Ambulance District	3,125.77	-	16.26	255.12	0.14	4.38	3,401.67
60-6080	Willakenzie Rural Fire Protection District	1,180.13	-	6.08	34.97	0.05	1.64	1,222.87
70-7020	Willamalane Park & Rec District	23,482.21	-	120.65	7,443.22	1.04	32.47	31,079.59
60-6084	Zumwalt Rural Fire Protection District	652.82	-	3.42	-	0.03	0.92	657.19
Total Scheduled Tax Distribution: Report Total:		1,371,003.60	0.28	5,657.71	173,917.55 1,544,921.43	48.57	1,522.68	1,552,150.39

Amount to be Distributed	Current Pay Po	\$	0.28			
	No Row River Urbar	Renewal				
City of Cottons Cross Hubo	n Damassal Dietriksstien					
City of Cottage Grove Urba	n Renewal Distribution	D		A		
Taylor District		Percent of		Amount		
Taxing District		Total		Distributed		
		7 700 44000/	•	2.22		
Lane County Lane County Bond	24-1789	7.7604103% 0.9488338%	\$	0.02		
City of Cottage Grove	50-5010	37.6645500%		0.12		
Lane Community College LCC Bond	48-4180	3.7800708% 1.5868848%	'	0.01		
Lane ESD	05-0000	1.3628038%		-		
South Lane School Dist.	45-4045	29.0218586%	ļ	0.08		
South Lane SD Bond		11.5642936%		0.03		
South Lane RFPD	60-6065	6.3102943%		0.02		
			\$	0.28		
Any amount collected for the Row River Urban Renewal that pertains to your district						
Has been added to the Fund	Revenue Distribution for yo	our LGP or Bank	Deposit Total			

	Amounts to Distribute to Each Taxing District - HACSA 2018 Pilot	
05-0000	LANE EDUCATION SERVICE DISTRICT	2,038.83
24-1789	LANE COUNTY	11,681.15
242-5766015	LANE COUNTY	141.04
290-1706	LANE COUNTY	4,840.40
45-4004	EUGENE SCHOOL DISTRICT 4J	27,850.18
45-4019	SPRINGFIELD SCHOOL DISTRICT 19	19,135.37
45-4028	FERN RIDGE SCHOOL DISTRICT 28J	3,432.08
45-4040	CRESWELL SCHOOL DISTRICT 40	2,405.31
45-4045	SOUTH LANE SCHOOL DISTRICT 45J	3,814.54
45-4052	BETHEL SCHOOL DISTRICT 52	663.53
45-4069	JUNCTION CITY SCHOOL DISTRICT 69	2,983.07
45-4097	SIUSLAW SCHOOL DISTRICT 97J	1,788.26
47-4521	BETHEL SCHOOL DISTRICT 52	202.33
48-4180	LANE COMMUNITY COLLEGE	7,768.16
50-5010	CITY OF COTTAGE GROVE	4,241.60
50-5015	CITY OF CRESWELL	915
50-5030 50-5031	CITY OF EUGENE EUGENE URBAN RENEWAL DOWNTOWN	29,569.57 651.43
50-5033	EUGENE URBAN RENEWAL RIVERFRONT	609.64
50-5035	CITY OF FLORENCE	975.57
50-5040	CITY OF JUNCTION CITY	2,947.81
50-5043	URBAN RENEWAL AGENCY OF CITY OF FLORENCE	183.66
50-5055	CITY OF SPRINGFIELD	22,130.87
50-5056	SPRINGFIELD DOWNTOWN URBAN RENEWAL	549.02
50-5057	GLENWOOD URBAN RENEWAL FUND	5,264.31
50-5060	CITY OF VENETA	2,840.84
50-5061	VENETA URBAN RENEWAL AGENCY	1,271.49
60-6036	JUNCTION CITY RURAL FIRE PROTECTION DIST	772.69
60-6040	LANE FIRE AUTHORITY	972.33
60-6052	SANTA CLARA RURAL FIRE PROTECTION DIST	61.64
60-6056	SIUSLAW VALLEY FIRE & RESCUE	367.18
60-6065	SOUTH LANE COUNTY FIRE & RESCUE	1,656.50
60-6080	WILLAKENZIE RURAL FIRE PROTECTION DIST	34.97
65-0000	WESTERN LANE AMBULANCE DISTRICT	255.12
67-6735	RAINBOW WATER & FIRE DISTRICT	161.72
67-6740	RIVER ROAD WATER DISTRICT	159.07
67-6745	SANTA CLARA WATER DISTRICT	0
69-6925	FERN RIDGE LIBRARY DISTRICT	378.9
69-6950	LANE LIBRARY DISTRICT	202.15
69-6975	SIUSLAW PUBLIC LIBRARY DISTRICT	166.5
70-7010	RIVER ROAD PARK & RECREATION DISTRICT	342.94
70-7020	WILLAMALANE PARK & RECREATION DISTRICT	7,443.22
75-0000	PORT OF SIUSLAW	47.56
76-0000	EMERALD PEOPLES UTILITY DISTRICT	0
		173,917.55

City of Eugene In Lieu of Tax paid by HACSA	<u>FY-18-19</u>	30,830.64
Levy Name	00400	05212
City of Eugene	23,918.07	1,009.58
City of Eugene Bond I	417.52	17.62
City of Eugene Bond II	2,734.30	115.41
City of Eugene - LO Library	601.00	25.37
City of Eugene - LO Parks & Rec	701.10	29.59
Eugene Urban Renewal Downtown	625.04	26.38
Eugene Urban Renewal Riverfront	584.95	24.69
	29,581.99	1,248.65

CITY OF EUGENE	29,569.57
EUGENE URBAN RENEWAL DOWNTOWN	651.43
EUGENE URBAN RENEWAL RIVERFRONT	609.64

30,830.64

MEMORANDUM

TO:

Department of Finance & Management Services

FROM:

Daniela Urbatzka, Property & Tax Manager

Department of Assessment & Taxation

SUBJECT:

Distribution of Small Overpayments to Taxing Districts

DATE:

September 09, 2018

In accordance with ORS 311.806(6), please distribute \$48.60 to the taxing districts of Lane County in the same manner that the other taxes are distributed for the 2018-19 tax year. This total represents overpayments equaling \$10.00 or less, which are not required to be refunded.

Daniela Urbatzka, Property & Tax Manager

trans_dtm	receipt_number	payer	balance_amt	
		PETERSON		
11/19/18	4474583	DOUGLAS TRUSTEE	0.15	voided
		BOLES MARC &		
11/8/18	4394048	TRACY	4.42	voided
5/14/19	4528019	LIGHTHOUSE INN	4.7	voided
		SAVELL RICHARD D		
6/7/19	4532669	& MARGO J	7.67	voided
11/19/18	4474077	HOME STREET BANK	8.24	voided
		LILLY H OGDEN &		1
12/3/18	4506446	ROSE CLAIRE	8.25	voided
		CASCADE ESCROW		
11/29/18	4505661	EU18-2514	8.69	voided
10/4/18	4350630	DEHART K G	6.48	voided
			48.6	

MEMORANDUM

TO:

Department of Finance & Management Services

FROM:

Daniela Urbatzka, Property & Tax Manager

Department of Assessment & Taxation

SUBJECT:

Distribution of Long/short payments to Taxing Districts

DATE:

September 09, 2018

In accordance with ORS 311.806(6), please distribute \$1,522.68 to the taxing districts of Lane County in the same manner that the other taxes were distributed for the period July 1, 2018 through June 30, 2019. This total represents the net overage of the long/short tax payments for the period which is not required to be refunded.

Daniela Urbatzka, Property & Tax Manager



District	Fund	Account	Description	Year	Period Revenue
LANE C	OUNTY				
	24-1789	LANE COUNTY			
		24-1789-27101	Revenue	2018	\$39,418.14
				2017	\$11,829.51
				2016	\$7,785.09
				2015	\$7,779.74
				2014	\$3,808.81
				2013	\$3,131.59
				2012	\$266.07
				2011	\$235.16
				2010	\$191.64
				2009	\$12.62 \$45.05
				2008	\$15.05
				2007 2005	\$12.54 \$5.92
				2003	\$5.69
				1994	\$7.20
		24-1789-27102	Interest Revenue	2018	\$2,690.14
		24-1709-27102	interest itevenue	2017	\$2,242.07
				2016	\$2,268.83
				2015	\$3,139.61
				2014	\$2,118.95
				2013	\$2,147.26
				2012	\$196.51
				2011	\$199.57
				2010	\$184.28
				2009	\$13.55
				2008	\$17.90
				2007	\$16.22
				2005	\$8.80
				2002	\$10.60
		24-1789-27103	Refund Interest Revenue	2019	(\$337.04)
		24-1789-27203	In Lieu Of	2019	\$11,681.15
				Fund Total:	\$101,103.17
	24-1900				
		24-1900-27101	Revenue	2018	\$319.50
				2017	\$84.02
				2016	\$58.24
				2015	\$53.84
				2014	\$26.99
				2013	\$22.10
				2012	\$1.94 \$2.00
				2011 2010	\$2.00 \$1.72
				2009	\$0.12
				2009	\$0.12
				2007	\$0.13 \$0.11
				2007	\$0.05
				2002	\$0.04
		24-1900-27102	Interest Revenue	2018	\$21.80
				2017	\$15.90
				2016	\$16.99
				2015	\$21.74



ZASE Z

Fund Revenue Distribution For Period

From 09-01-2019 To 09-30-2019

District	Fund	Account	Description	Year	Period Revenue
		24-1900-27102	Interest Revenue	2014	\$15.01
				2013	\$15.18
				2012	\$1.43
				2011	\$1.69
				2010	\$1.66
				2009	\$0.13
				2008	\$0.16
				2007	\$0.14
				2005	\$0.07
				2002	\$0.06
		24-1900-27103	Refund Interest Revenue	2019	(\$2.48)
				Fund Total:	\$680.28
	242-576	6015 LANE COUNTY EXT SV	C LOCAL OPTION		
		242-5766015-27101	Revenue	2018	\$466.11
				2017	\$140.11
				2016	\$92.07
		242-5766015-27102	Interest Revenue	2018	\$31.82
				2017	\$26.57
				2016	\$26.83
		242-5766015-27103	Refund Interest Revenue	2019	(\$3.62)
		242-5766015-27203	In Lieu Of	2019	\$141.04
				Fund Total:	\$920.93
	290-170	6 LANE COUNTY LOCAL OP 290-1706-27101	TION Revenue	2018	\$16,000 6E
		290-1706-27101	Revenue	2017	\$16,002.65 \$3,550.22
				2017	\$2,332.57
				2015	\$3,354.96
				2014	\$1,635.51
				2013	\$1,332.94
		290-1706-27102	Interest Revenue	2018	\$1,092.11
		290-1700-27102	interest Nevertue	2017	\$672.88
				2016	\$679.79
				2015	\$1,353.94
				2014	\$909.85
				2013	\$914.00
		290-1706-27103	Refund Interest Revenue	2019	(\$112.34)
		290-1706-27203	In Lieu Of	2019	\$4,840.40
				Fund Total:	\$38,559.48
	36-1706	LANE COUNTY - BOND			
		36-1706-27101	Revenue	2014	\$313.38
				2013	\$265.28
				2012	\$23.21
				2011	\$21.14
				2010	\$16.90
				2009	\$1.16
				2008	\$1.44
				2007	\$1.21
				2005	\$0.60
				2002	\$0.76
				1994	\$0.32
		36-1706-27102	Interest Revenue	2014	\$174.35
				2013	\$181.89



LANE COUNTY

District	Fund	Account	Description	Year	Period Revenue
		36-1706-27102	Interest Revenue	2012	\$17.15
				2011	\$17.94
				2010	\$16.26
				2009	\$1.25
				2008	\$1.70
				2007	\$1.55
				2005	\$0.90
				2002	\$1.39
		36-1706-27103	Refund Interest Revenue	2019	(\$2.60)
				Fund Total:	\$1,057.18
				District Total:	\$142,321.04
				Totals by Year: 2019	\$16,204.51
				2018	\$60,042.27
				2017	\$18,561.28
				2016	\$13,260.41
				2015	\$15,703.83
				2014	\$9,002.85
				2013	\$8,010.24
				2012	\$506.31
				2011	\$477.50
				2010	\$412.46
				2009	\$28.83
				2008	\$36.38
				2007	\$31.77
				2005	\$16.34
				2002	\$18.54
				1994	\$7.52





Fund Revenue Distribution For Period

From 09-01-2019 To 09-30-2019

District	Fund	Account	Description	Year	Period Revenue
LANE CO	OUNTY -	- MISCELLANEOUS REVENUE			
	01-900	0 PREPAYMENTS			
		01-9000-27101-011	Prepay Suspense	2019	(\$2,470.81)
		01-9000-27101-020	Prepay Exempt Transfer	2019	\$229.90
		01-9000-27101-022	Prepay Personal	2019	\$7,032.74
		01-9000-27101-023	Prepay Manufactured Structure	2019	\$21,498.10
		01-9000-27101-024	Prepay Plat	2019	\$57,495.39
		01-9000-27101-025	Prepay Farm Deferrals	2019	\$9,564.72
		01-9000-27101-033	Prepay Clerical Error	2019	\$80,075.10
	4004			Fund Total:	\$173,425.14
	1001	REFUNDS & OVER/SHORT			
		01-0000-11002	Over and Short	2019	\$22.44
		01-0000-27105	Refund	2019	(\$31,227.32)
	24-000	0 LC - REVENUE		Fund Total:	(\$31,204.88)
	24-000	24-0000-27101	Revenue	2018	\$340.77
		24-0000-27101	Revenue		
				2017	\$184.89
				2016	\$80.00
				2015	\$14,308.38
				2014	\$42.31
				2013	\$11,377.69
				2012	\$32.43
				2011	\$20.00
				2010	\$17.08
				1983	\$521.82
		24-2710450-46652	Warrant Recording Fee Revenue	2018	\$545.23
				2017	\$295.82
				2016	\$128.00
				2015	\$128.00
				2014	\$64.00
				2013	\$64.00
				2012	\$51.89
				2011	\$32.00
				2010	\$27.33
		24-2710460-46652	HCSD Recording Fee Revenue	2016	\$84.00
				2015	\$84.00
				2014	\$42.00
				2013	\$42.00
				2012	\$25.96
				2011	\$16.00
				2010	\$13.67
				Fund Total:	\$28,569.27
	24-010				.
		24-0109-43350-020	Late Filing Fees	2019	\$3,587.01
		24-0109-43370-040	Foreclosure Fee	2014	\$50.00
				2013	\$6,050.00
		24-0109-44450-020	Public Information(PTM)	2019	\$263.00
		24-0109-44450-080	Public Information(Appraisal)	2019	\$85.00
		24-0109-46684-020	AT Application Fee	2019	\$100.00
		24-0109-48985-040	Bank Return Item Fee	2018	\$105.00
				2017	\$35.00



LANE COUNTY

Fund Revenue Distribution For Period From 09-01-2019 To 09-30-2019

District	Fund	Account	Description	Year	Period Revenue
			Fund	Total:	\$10,275.01
			District	Total:	\$181,064.54
			Totals by Year:	2019	\$146,255.27
				2018	\$991.00
				2017	\$515.71
				2016	\$292.00
				2015	\$14,520.38
				2014	\$198.31
				2013	\$17,533.69
				2012	\$110.28
				2011	\$68.00
				2010	\$58.08
				1983	\$521.82



LANE COUNTY

OREGON		•	From 09-01-2019 10 09-30-201		
District	Fund	Account	Description	Year	Period Revenue
STATE (OF OREG	ON			
	56-0000				
		56-0000-27102	Interest Revenue	2018	\$15,084.65
				2017	\$12,327.69
				2016	\$8,270.22
				2015	\$12,518.23
				2014	\$6,470.10
				2013	\$7,058.51
				2012	\$1,021.60
				2011	\$1,051.11
				2010	\$984.93
				2009	\$73.91
				2008	\$95.82
				2007	\$86.00
				2005 2002	\$48.11 \$55.75
				_	-
				Fund Total:	\$65,146.63
	56-0001				4
		56-0001-27102	Interest Revenue	2018	\$5,095.39
				2017	\$4,169.37
				2016	\$2,812.07
				2015	\$4,236.66
				2014	\$2,192.54
				2013	\$2,418.08
				2012 2011	\$361.96 \$365.53
				2010	\$344.23
				2009	\$25.51
				2008	\$32.17
				2007	\$28.86
				2005	\$16.83
				2002	\$18.58
				Fund Total:	\$22,117.78
				District Total:	\$87,264.41
				Totals by Year: 2018	\$20,180.04
				2017	\$16,497.06
				2016	\$11,082.29
				2015	\$16,754.89
				2014	\$8,662.64
				2013	
					\$9,476.59
				2012	\$1,383.56 \$1,416.64
				2011	\$1,416.64
				2010	\$1,329.16
				2009	\$99.42
				2008	\$127.99
				2007	\$114.86
				2005	\$64.94
				2002	\$74.33



District	Fund	Account	Description		Year	Period Revenue
CITY OF	COBUR					
	50-5005	CITY OF COBURG				
		50-5005-27101	Revenue		2018	\$666.61
					2017	\$189.97
					2016	\$125.03
					2015	\$122.96
					2014	\$48.98
					2013	\$42.30
					2012	\$4.07
					2011	\$3.66
					2010	\$3.07
					2009	\$0.20
					2008	\$0.24
					2007	\$0.21
					2005	\$0.11
					2002	\$0.10
			<u>-</u>		1994	\$0.11
		50-5005-27102	Interest Revenue		2018	\$29.10
					2017	\$23.04
					2016	\$27.77
					2015	\$36.58
					2014	\$21.77 \$22.72
					2013 2012	\$1.93
					2012	\$1.98
					2011	\$1.88
					2009	\$0.14
					2009	\$0.19
					2007	\$0.18
					2005	\$0.10
					2002	\$0.12
		50-5005-27103	Refund Interest Revenue		2019	(\$5.36)
					_	
					l Total:	\$1,369.76
				Distric	t Total:	\$1,369.76
				Totals by Year:	2019	(\$5.36)
					2018	\$695.71
					2017	\$213.01
					2016	\$152.80
					2015	\$159.54
					2014	\$70.75
					2013	\$65.02
					2012	\$6.00
					2011	\$5.64
					2010	\$4.95
					2009	\$0.34
					2008	\$0.43
					2007	\$0.39
					2005	\$0.21
					2002	\$0.22
					1994	\$0.11
						ΨΟ.11



LANE COUNTY

District Fund	Account	Description	Year	Period Revenue
CITY OF COTTA	AGE GROVE			
50-501	10 CITY OF COTTAGE GROVE			
	50-5010-27101	Revenue	2018	\$4,437.19
			2017	\$1,331.29
			2016	\$882.65
			2015	\$882.52
			2014	\$435.37
			2013	\$357.21
			2012	\$30.45
			2011	\$27.72
			2010	\$22.51
			2009	\$1.45
			2008	\$1.76
			2007	\$1.46
			2005	\$0.67
			2002	\$0.58 \$1.00
	50-5010-27102	Interest Revenue	1994 2018	\$1.00 \$193.77
	50-5010-27102	interest Revenue	2017	\$161.42
			2016	\$195.83
			2015	\$262.72
			2014	\$193.95
			2013	\$192.01
			2012	\$14.38
			2011	\$15.06
			2010	\$13.85
			2009	\$1.00
			2008	\$1.34
			2007	\$1.21
			2005	\$0.64
			2002	\$0.70
	50-5010-27103	Refund Interest Revenue	2019	(\$38.05)
	50-5010-27203	In Lieu Of	2019	\$4,241.60
			Fund Total:	\$13,865.26
			District Total:	\$13,865.26
			Totals by Year: 2019	\$4,203.55
			2018	\$4,630.96
			2017	\$1,492.71
			2016	\$1,078.48
			2015	\$1,145.24
			2014	\$629.32
			2013	\$549.22
			2012	\$44.83
			2011	\$42.78
			2010	\$36.36
			2009	\$2.45
			2008	\$3.10
			2007	\$2.67
			2005	\$1.31
			2002	\$1.28
			1994	\$1.00
			1394	Ψ1.00



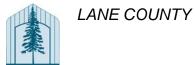
LANE COUNTY

District Fund	Account	Description		Year	Period Revenue
CITY OF CRESV	VELL				
50-501	5 CITY OF CRESWELL				
	50-5015-27101	Revenue		2018	\$957.27
				2017	\$282.91
				2016	\$186.04
				2015	\$184.64
				2014	\$90.46
				2013	\$74.94
				2012	\$6.37
				2011	\$5.52
				2010	\$4.48
				2009	\$0.29
				2008	\$0.34
				2007	\$0.27 \$0.12
				2005 2002	\$0.12 \$0.08
				1994	\$0.08 \$0.10
	50-5015-27102	Interest Revenue		2018	\$41.80
	30-3013-27102	interest Revenue		2017	\$34.34
				2016	\$41.26
				2015	\$54.95
				2014	\$40.29
				2013	\$40.29
				2012	\$3.02
				2011	\$3.00
				2010	\$2.77
				2009	\$0.20
				2008	\$0.26
				2007	\$0.22
				2005	\$0.11
				2002	\$0.10
	50-5015-27103	Refund Interest Revenue		2019	(\$8.08)
	50-5015-27203	In Lieu Of		2019	\$915.00
			Fund	l Total:	\$2,963.36
			Distric	t Total:	\$2,963.36
			Totals by Year:	2019	\$906.92
				2018	\$999.07
				2017	\$317.25
				2016	\$227.30
				2015	\$239.59
				2014	\$130.75
				2013	\$115.23
				2012	\$9.39
				2011	\$8.52
				2010	\$7.25
				2009	\$0.49
				2008	\$0.60
				2007	\$0.49
				2005	\$0.23
				2002	\$0.18
				1994	\$0.10
				1004	ψ0.10



LANE COUNTY

District Fund	Account	Description	Year	Period Revenue
CITY OF EUGEN	Ē			
50-5030	CITY OF EUGENE			
	50-5030-27101	Revenue	2018	\$116,723.90
			2017	\$34,190.34
			2016	\$22,599.37
			2015	\$22,448.69
			2014	\$10,897.75
			2013	\$9,012.73
			2012	\$764.41
			2011	\$674.94
			2010	\$570.43
			2009	\$38.24
			2008	\$41.86
			2007	\$35.58
			2005	\$19.21
			2002	\$16.73
			1994	\$20.97
	50-5030-27102	Interest Revenue	2018	\$5,096.58
			2017	\$4,146.04
			2016	\$5,014.13
			2015	\$6,681.54
			2014	\$4,854.66
			2013	\$4,843.78
			2012	\$361.07
			2011	\$366.33
			2010	\$350.91
			2009	\$26.24
			2008	\$32.04
			2007	\$29.43
			2005	\$18.19 \$10.00
	50-5030-27103	Refund Interest Revenue	2002	\$19.80 (\$078.84)
	50-5030-27103	In Lieu Of	2019 2019	(\$978.84)
	50-5050-27205	III Lieu Oi		\$29,569.57
			Fund Total:	\$278,486.62
			District Total:	\$278,486.62
			Totals by Year: 2019	\$28,590.73
			2018	\$121,820.48
			2017	\$38,336.38
			2016	\$27,613.50
			2015	\$29,130.23
			2014	\$15,752.41
			2013	\$13,856.51
			2012	\$1,125.48
			2011	\$1,041.27
			2010	\$921.34
			2009	\$64.48
			2008	\$73.90
			2007	\$65.01
			2007	\$37.40
			2002	\$36.53
			1994	\$20.97

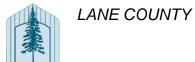


District	Fund	Account	Description		Year	Period Revenue
CITY OF	FLORE					_
	50-5035				0040	00.504.70
		50-5035-27101	Revenue		2018	\$2,584.76
					2017	\$782.59
					2016	\$519.76
					2015	\$523.46 \$523.74
					2014	\$272.71
					2013 2012	\$236.48 \$17.69
					2012	\$15.88
					2010	\$13.00 \$14.72
					2009	\$0.96
					2008	\$1.16
					2007	\$0.94
					2005	\$0.44
					2002	\$0.42
					1994	\$0.70
		50-5035-27102	Interest Revenue		2018	\$112.88
					2017	\$94.91
					2016	\$115.34
					2015	\$155.83
					2014	\$121.49
					2013	\$127.09
					2012	\$8.37
					2011	\$8.62
					2010	\$9.06
					2009	\$0.66
					2008	\$0.87
					2007	\$0.79
					2005	\$0.42
					2002	\$0.50
		50-5035-27103	Refund Interest Revenue		2019	(\$22.48)
		50-5035-27203	In Lieu Of		2019	\$975.57
				Fund	d Total:	\$6,682.59
				Distric	t Total:	\$6,682.59
				Totals by Year:	2019	\$953.09
					2018	\$2,697.64
					2017	\$877.50
					2016	\$635.10
					2015	\$679.29
					2014	\$394.20
					2013	\$363.57
					2012	\$26.06
					2011	\$24.50
					2010	\$23.78
					2009	\$1.62
					2008	\$2.03
					2007	\$1.73
					2005	\$0.86
					2002	\$0.92
					1994	\$0.70
						4 00



LANE COUNTY

District Fund Acc	count	Description		Year	Period Revenue
CITY OF JUNCTION C	CITY				
50-5040 C	ITY OF JUNCTION CITY				
50-5	5040-27101	Revenue		2018	\$2,524.50
				2017	\$737.69
				2016	\$482.42
				2015	\$479.47
				2014	\$232.76
				2013	\$190.52
				2012	\$16.19
				2011	\$14.11
				2010	\$11.37
				2009	\$0.73
				2008	\$0.86
				2007	\$0.67
				2005	\$0.32
				2002	\$0.30
				1994	\$0.45
50-5	5040-27102	Interest Revenue		2018	\$110.26
				2017	\$89.45
				2016	\$107.04
				2015	\$142.72
				2014	\$103.71
				2013	\$102.38
				2012	\$7.64
				2011	\$7.65
				2010	\$7.01
				2009	\$0.50
				2008	\$0.64
				2007	\$0.56
				2005	\$0.30
50.5	5040.07400	5 ()		2002	\$0.36
		Refund Interest Revenue		2019	(\$21.06)
50-5	5040-27203	In Lieu Of		2019	\$2,947.81
				Total:	\$8,299.33
			District	Total:	\$8,299.33
			Totals by Year:		\$2,926.75
				2018	\$2,634.76
				2017	\$827.14
				2016	\$589.46
				2015	\$622.19
				2014	\$336.47
				2013	\$292.90
				2012	\$23.83
				2011	\$21.76
				2010	\$18.38
				2009	\$1.23
				2008	\$1.50
				2007	\$1.23
				2007	\$0.62
				2002	\$0.66
				1994	\$0.45



Fund Revenue Distribution For Period

From 09-01-2019 To 09-30-2019

District	Fund	Account	Description		Year	Period Revenue
CITY OF	LOWEL	L				
	50-5045	CITY OF LOWELL				
		50-5045-27101	Revenue		2018	\$136.47
					2017	\$41.35
					2016	\$27.42
					2015	\$27.43
					2014	\$13.52
					2013	\$11.25
					2012	\$0.95
					2011	\$0.85
					2010	\$0.68
					2009	\$0.04
					2008	\$0.04
					2007	\$0.04
					2005 2002	\$0.02 \$0.02
		50-5045-27102	Interest Revenue		1994 2018	\$0.03 \$5.95
		50-5045-27102	interest Revenue		2018	\$5.95 \$5.01
					2017	\$6.10
					2015	\$8.17
					2013	\$6.03
					2013	\$6.02
					2012	\$0.44
					2011	\$0.45
					2010	\$0.41
					2009	\$0.03
					2008	\$0.03
					2007	\$0.03
					2005	\$0.02
					2002	\$0.02
		50-5045-27103	Refund Interest Revenue		2019	(\$1.18)
				Fund	d Total:	\$297.64
				Distric	t Total:	\$297.64
				Totals by Year:	2019	(\$1.18)
					2018	\$142.42
					2017	\$46.36
					2016	\$33.52
					2015	\$35.60
					2014	\$19.55
					2013	\$17.27
					2012	\$1.39
					2011	\$1.30
					2010	\$1.09
					2009	\$0.07
					2008	\$0.07
					2007	\$0.07
					2007	\$0.07
					2005	\$0.04
					1994	\$0.04
					1334	φυ.υ3



District	Fund	Account	Description		Year	Period Revenue
CITY OF	OAKRID)GE				
	50-5050	CITY OF OAKRIDGE				
		50-5050-27101	Revenue		2018	\$995.88
					2017	\$300.36
					2016	\$198.23
					2015	\$198.70
					2014	\$105.36
					2013	\$87.44
					2012	\$7.54
					2011	\$6.77
					2010	\$5.59
					2009	\$0.36
					2008	\$0.42
					2007	\$0.35
					2005	\$0.17
					2002	\$0.16
					1994	\$0.27
		50-5050-27102	Interest Revenue		2018	\$43.49
					2017	\$36.41
					2016	\$43.99
					2015	\$59.15 \$40.05
					2014	\$46.95
					2013	\$47.00
					2012	\$3.57
					2011	\$3.69
					2010	\$3.45
					2009	\$0.25
					2008 2007	\$0.33 \$0.29
					2007	\$0.29 \$0.16
					2003	\$0.20
		50-5050-27103	Refund Interest Revenue		2002	(\$8.62)
		50-5050-27105	Refund interest Revenue	_		
					d Total:	\$2,187.91
				Distric	t Total:	\$2,187.91
				Totals by Year:	2019	(\$8.62)
					2018	\$1,039.37
					2017	\$336.77
					2016	\$242.22
					2015	\$257.85
					2014	\$152.31
					2013	\$134.44
					2012	\$11.11
					2011	\$10.46
					2010	\$9.04
					2009	\$0.61
					2008	\$0.75
					2007	\$0.64
					2005	\$0.33
					2002	\$0.36
					1994	\$0.27
					1334	ΦU.21



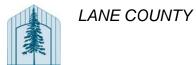
LANE COUNTY

District F	und Acco	ount	Description		Year	Period Revenue
CITY OF S	PRINGFIELD	D				
5	50-5055 CI	ITY OF SPRINGFIELD				
	50-50	5055-27101	Revenue		2018	\$29,754.91
					2017	\$8,810.29
					2016	\$5,926.13
					2015	\$5,896.40
					2014	\$3,106.58
					2013	\$2,530.41
					2012	\$214.37
					2011	\$189.04
					2010	\$153.75
					2009	\$10.21
					2008	\$12.15
					2007	\$8.82
					2005	\$4.00
					2002	\$3.19
	50.5	2055 07400	Interest Devices		1994	\$4.41
	50-50	5055-27102	Interest Revenue		2018 2017	\$1,299.24 \$1,068.37
					2017	\$1,066.37 \$1,314.86
					2015	\$1,755.06
					2014	\$1,383.85
					2013	\$1,360.00
					2012	\$101.30
					2011	\$102.65
					2010	\$94.59
					2009	\$7.01
					2008	\$8.81
					2007	\$7.29
					2005	\$3.80
					2002	\$3.82
	50-50	5055-27103	Refund Interest Revenue		2019	(\$255.15)
	50-50	5055-27203	In Lieu Of		2019	\$22,130.87
				Fund	l Total:	\$87,011.03
				Distric	t Total:	\$87,011.03
				Totals by Year:	2019	\$21,875.72
					2018	\$31,054.15
					2017	\$9,878.66
					2016	\$7,240.99
					2015	\$7,651.46
					2014	\$4,490.43
					2013	\$3,890.41
					2012	\$315.67
					2011	\$291.69
					2010	\$248.34
					2009	\$17.22
					2008	\$20.96
					2007	\$16.11
						\$7.80
					2005	
					2002	\$7.01
					1994	\$4.41



LANE COUNTY

District	Fund	Account	Description		Year	Period Revenue
CITY OF	VENETA					
	50-5060	CITY OF VENETA				
		50-5060-27101	Revenue		2018	\$1,517.27
					2017	\$463.26
					2016	\$298.96
					2015	\$299.15
					2014	\$145.80
					2013	\$118.45
					2012	\$10.67
					2011	\$9.53
					2010	\$7.66
					2009	\$0.47
					2008	\$0.54
					2007	\$0.44
					2005	\$0.18
					2002	\$0.14
					1994	\$0.25
		50-5060-27102	Interest Revenue		2018	\$66.25
					2017	\$56.18
					2016	\$66.31
					2015	\$89.03
					2014	\$64.96
					2013	\$63.62
					2012	\$5.04
					2011	\$5.17
					2010	\$4.71
					2009	\$0.32
					2008	\$0.41
					2007	\$0.37
					2005	\$0.17
		50 5000 07400	Defendation of Develope		2002	\$0.18
		50-5060-27103	Refund Interest Revenue		2019	(\$13.06)
		50-5060-27203	In Lieu Of		2019	\$2,840.84
				Fund	l Total:	\$6,123.27
				District	t Total:	\$6,123.27
				Totals by Year:		\$2,827.78
					2018	\$1,583.52
					2017	\$519.44
					2016	\$365.27
					2015	\$388.18
					2014	\$210.76
					2013	\$182.07
					2012	\$15.71
					2011	\$14.70
					2010	\$12.37
					2009	\$0.79
					2009	\$0.79 \$0.95
					2007	\$0.81
					2005	\$0.35
					2002	\$0.32
					1994	\$0.25



Fund Revenue Distribution For Period

From 09-01-2019 To 09-30-2019

District Fund	I Account	Description	Year	Period Revenue
CITY OF WES	TFIR			
50-50				
	50-5065-27101	Revenue	2018	\$120.64
			2017	\$36.80
			2016	\$25.48
			2015	\$25.69
			2014	\$12.31
			2013	\$9.86
			2012	\$0.82
			2011	\$0.74
			2010	\$0.60
			2009	\$0.04
			2008	\$0.04
			2007	\$0.04
			2005	\$0.02
			2002	\$0.02
			1994	\$0.02
	50-5065-27102	Interest Revenue	2018	\$5.29
			2017	\$4.45
			2016	\$5.66
			2015	\$7.65
			2014	\$5.49
			2013	\$5.28
			2012	\$0.39
			2011	\$0.40
			2010	\$0.37
			2009	\$0.03
			2008	\$0.03
			2007	\$0.03
			2005	\$0.02
	50 5005 07400	Defend leterant December	2002	\$0.02
	50-5065-27103	Refund Interest Revenue	2019	(\$1.06)
			Fund Total:	\$267.17
			District Total:	\$267.17
			Totals by Year: 2019	(\$1.06)
			2018	\$125.93
			2017	\$41.25
			2016	\$31.14
			2015	\$33.34
			2014	\$17.80
			2013	\$15.14
			2012	\$1.21
			2011	\$1.14
			2010	\$0.97
			2009	\$0.07
			2008	\$0.07
			2007	\$0.07
			2007	\$0.07
			2002	\$0.04
			1994	\$0.02



LANE COUNTY

District Fund Account	Description	Year	Period Revenue
EUG TAX 13			
50-5036 EUG TAX 13			
50-5036-27101	Revenue	1994	\$0.01
		Fund Total:	\$0.01
		District Total:	\$0.01
		Totals by Year: 1994	\$0.01




LANE COUNTY

Fund Revenue Distribution For Period

From 09-01-2019 To 09-30-2019

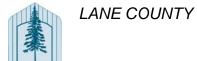
District Fund	Account	Description	Year	Period Revenue
EUGENE TD93-0	6			_
50-5038	B EUGENE TD93-06			
	50-5038-27101	Revenue	1994	\$0.01
			Fund Total:	\$0.01
			District Total:	\$0.01
			Totals by Year: 1994	\$0.01



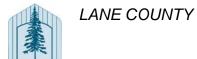
Fund Revenue Distribution For Period

From 09-01-2019 To 09-30-2019

District Fund	Account	Description	Year	Period Revenue
BAILEY SPENCE	ER RURAL FIRE PROTECTION DIS			
60-600	4 BAILEY SPENCER RFPD			
	60-6004-27101	Revenue	2018	\$132.29
			2017	\$39.45
			2016	\$25.73
			2015	\$25.37
			2014	\$12.50
			2013	\$10.44
			2012	\$0.87
			2011	\$0.75
			2010	\$0.61
			2009	\$0.04
			2008	\$0.04
			2007	\$0.04
			2005	\$0.02
			2002	\$0.02
			1994	\$0.03
	60-6004-27102	Interest Revenue	2018	\$5.77
			2017	\$4.78
			2016	\$5.71
			2015	\$7.57
			2014	\$5.60
			2013	\$5.60
			2012	\$0.41
			2011	\$0.40
			2010	\$0.37
			2009	\$0.03
			2008	\$0.03
			2007	\$0.03
			2005	\$0.02
			2002	\$0.02
	60-6004-27103	Refund Interest Revenue	2019	(\$1.12)
			Fund Total:	\$283.42
			District Total:	\$283.42
			Totals by Year: 2019	(\$1.12)
			2018	\$138.06
			2017	\$44.23
			2016	\$31.44
			2015	\$32.94
			2014	\$18.10
			2013	\$16.04
			2012	\$1.28
			2011	\$1.15
			2010	\$0.98
			2009	\$0.07
			2008	\$0.07
			2007	\$0.07
			2005	\$0.04
			2002	\$0.04
				\$0.03
				\$0.0



District	Fund	Account	Description	Year	Period Revenue
COBURG	RURAL	FIRE PROTECTION DISTRICT			
	60-6008				
		60-6008-27101	Revenue	2018	\$597.65
				2017	\$149.45
				2016	\$97.97
				2015	\$97.32
				2014	\$46.16
				2013	\$36.14
				2012	\$3.33
				2011	\$2.93
				2010	\$2.45
				2009	\$0.16
				2008	\$0.20
				2007	\$0.16
				2005	\$0.07
				2002	\$0.08
				1994	\$0.05
		60-6008-27102	Interest Revenue	2018	\$26.08
				2017	\$18.16
				2016	\$21.74
				2015	\$28.95
				2014	\$20.55
				2013	\$19.39
				2012	\$1.57
				2011	\$1.58
				2010	\$1.49
				2009	\$0.11
				2008	\$0.16
				2007	\$0.14
				2005	\$0.07
		00 0000 07400	Defined Interest Devices	2002	\$0.08
		60-6008-27103	Refund Interest Revenue	2019	(\$4.41)
	62-6008	B COBURG RFPD - BOND		Fund Total:	\$1,169.78
	02-0000	62-6008-27101	Revenue	2017	\$19.06
		02 0000 27 101	Revenue	2016	\$11.13
				2015	\$11.34
				2014	\$6.79
				2013	\$6.10
				2012	\$0.60
				2011	\$0.55
				2010	\$0.47
				2009	\$0.03
				2008	\$0.03
				2007	\$0.04
				2005	\$0.02
				1994	\$0.01
		62-6008-27102	Interest Revenue	2017	\$2.29
				2016	\$2.46
				2015	\$3.39
				2014	\$3.01
				2013	\$3.26
				2012	\$0.28
					

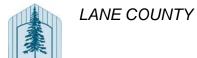


District	Fund	Account	Description	Year	Period Revenue
		62-6008-27102	Interest Revenue	2011	\$0.30
				2010	\$0.30
				2009	\$0.02
				2008	\$0.03
				2007	\$0.03
				2005	\$0.02
		62-6008-27103	Refund Interest Revenue	2019	(\$0.42)
				Fund Total: — District Total:	\$71.14
					\$1,240.92
				Totals by Year: 2019	(\$4.83)
				2018	\$623.73
				2017	\$188.96
				2016	\$133.30
				2015	\$141.00
				2014	\$76.51
				2013	\$64.89
				2012	\$5.78
				2011	\$5.36
				2010	\$4.71
				2009	\$0.32
				2008	\$0.42
				2007	\$0.37
				2005	\$0.18
				2002	\$0.16
				1994	\$0.06

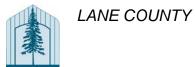


LANE COUNTY

District Fund Account	Description	Year	Period Revenue
CRESWELL RURAL FIRE PROTECTION DISTR	RICT		
60-6012 CRESWELL RFPD			
60-6012-27101	Revenue	2002	\$0.08
		1994	\$0.10
60-6012-27102	Interest Revenue	2002	\$0.10
		Fund Total:	\$0.28
		District Total:	\$0.28
		Totals by Year: 2002	\$0.18
		1994	\$0.10



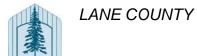
District Fund Account	Description		Year	Period Revenue
DEXTER RURAL FIRE PROTECTION DISTRICT				
60-6020 DEXTER RFPD				
60-6020-27101	Revenue		2018	\$330.71
			2017	\$101.38
			2016	\$66.36
			2015	\$66.44
			2014	\$32.56
			2013	\$26.60
			2012	\$2.26
			2011	\$2.55
			2010	\$2.07
			2009	\$0.13
			2008 2007	\$0.17 \$0.14
			2007	\$0.14 \$0.04
			2002	\$0.04
			1994	\$0.03
60-6020-27102	Interest Revenue		2018	\$14.45
00 0020 27 102			2017	\$12.27
			2016	\$14.70
			2015	\$19.81
			2014	\$14.52
			2013	\$14.32
			2012	\$1.08
			2011	\$1.37
			2010	\$1.26
			2009	\$0.09
			2008	\$0.12
			2007	\$0.12
			2005	\$0.04
	5.4.11		2002	\$0.04
60-6020-27103	Refund Interest Revenue		2019	(\$2.86)
		Fund	d Total:	\$722.81
		Distric	t Total:	\$722.81
		Totals by Year:	2019	(\$2.86)
			2018	\$345.16
			2017	\$113.65
			2016	\$81.06
			2015	\$86.25
			2014	\$47.08
			2013	\$40.92
			2012	\$3.34
			2011	\$3.92
			2010	\$3.33
			2009	\$0.22
			2008	\$0.29
			2007	\$0.26
			2005	\$0.08
			2002	\$0.08
			1994	\$0.03
			1007	ψ0.00



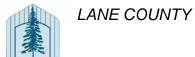
Fund Revenue Distribution For Period

From 09-01-2019 To 09-30-2019

District	Fund	Account	Description		Year	Period Revenue
		FIRE PROTECTION DISTRICT 1				
	60-6028	EUGENE RFPD 1				
		60-6028-27101	Revenue		2018	\$362.24
					2017	\$108.03
					2016	\$71.36
					2015	\$71.09
					2014	\$33.98
					2013	\$25.91
					2012	\$1.88
					2011	\$1.50 \$1.00
					2010 2009	\$1.22 \$0.09
					2008 2007	\$0.11 \$0.12
					2007	\$0.12 \$0.05
					2002	\$0.04
					1994	\$0.04
		60-6028-27102	Interest Revenue		2018	\$15.85
		00 0020 27 102	interest revenue		2017	\$13.09
					2016	\$15.84
					2015	\$21.17
					2014	\$15.15
					2013	\$13.92
					2012	\$0.90
					2011	\$0.83
					2010	\$0.76
					2009	\$0.06
					2008	\$0.10
					2007	\$0.09
					2005	\$0.05
					2002	\$0.06
		60-6028-27103	Refund Interest Revenue		2019	(\$3.07)
				Fund	d Total:	\$772.46
				Distric	t Total:	\$772.46
				Totals by Year:	2019	(\$3.07)
					2018	\$378.09
					2017	\$121.12
					2016	\$87.20
					2015	\$92.26
					2014	\$49.13
					2013	\$39.83
					2012	\$2.78
					2011	\$2.33
					2010	\$1.98
					2009	\$0.15
					2008	\$0.21
					2007	\$0.21
					2005	\$0.10
					2002	\$0.10
					1994	\$0.04
					1334	φυ.υ4



District Fund	Account	Description		Year	Period Revenue
	AL FIRE PROTECTION DISTRICT				
60-60					
	60-6032-27101	Revenue		2018	\$630.89
				2017	\$191.06
				2016	\$127.57
				2015	\$126.76
				2014	\$62.21
				2013	\$51.47
				2012	\$4.36
				2011	\$2.94
				2010	\$2.40 \$0.46
				2009	\$0.16 \$0.19
				2008 2007	\$0.19 \$0.16
				2007	\$0.07
				2003	\$0.08
				1994	\$0.11
	60-6032-27102	Interest Revenue		2018	\$27.52
	00-0032-27102	interest Nevenue		2017	\$23.16
				2017	\$28.34
				2015	\$37.73
				2014	\$27.72
				2013	\$27.65
				2012	\$2.07
				2011	\$1.59
				2010	\$1.46
				2009	\$0.11
				2008	\$0.15
				2007	\$0.14
				2005	\$0.07
				2002	\$0.08
	60-6032-27103	Refund Interest Revenue		2019	(\$5.46)
			Fund	d Total:	\$1,372.76
			Distric	t Total:	\$1,372.76
			Totals by Year:	2019	(\$5.46)
				2018	\$658.41
				2017	\$214.22
				2016	\$155.91
				2015	\$164.49
				2014	\$89.93
				2013	\$79.12
				2012	\$6.43
				2011	\$4.53
				2010	\$3.86
				2009	\$0.27
				2008	\$0.34
				2007	\$0.30
				2007	\$0.14
				2003	\$0.14
				1994	\$0.10
				1994	φυ.11



District	Fund	Account	Description		Year	Period Revenue
HAZELD	ELL RUI	RAL FIRE PROTECTION DISTRICT				
	60-6034	HAZELDELL RFPD				
		1	Revenue		2018	\$148.00
					2017	\$44.89
					2016	\$29.58
					2015	\$29.35
					2014	\$9.64
					2013	\$11.79
					2012	\$1.01
					2011	\$0.92
					2010	\$0.75
					2009	\$0.05
					2008	\$0.06
					2007	\$0.05
					2005	\$0.02
		60-6034-27102	Interest Revenue		2018	\$6.46
					2017	\$5.47
					2016	\$6.54
					2015	\$8.75
					2014	\$4.32
					2013	\$6.33
					2012	\$0.48
					2011	\$0.49
					2010	\$0.45
					2009	\$0.03
					2008	\$0.03
					2007	\$0.04
					2005	\$0.02
		60-6034-27103	Refund Interest Revenue		2019	(\$1.24)
				Fund	Total:	\$314.28
				District	Total:	\$314.28
				Totals by Year:	2019	(\$1.24)
					2018	\$154.46
					2017	\$50.36
					2016	\$36.12
					2015	\$38.10
					2014	\$13.96
					2013	\$18.12
					2012	\$1.49
					2012	\$1.49
					2010	\$1.20
					2009	\$0.08
					2008	\$0.09
					2007	\$0.09
					2005	\$0.04



LANE COUNTY

District Fund A	ccount	Description		Year	Period Revenue
JUNCTION CITY RU	RAL FIRE PROTECTION DIST				
60-6036	JUNCTION CITY RFPD				
60	0-6036-27101	Revenue		2018	\$1,239.19
				2017	\$368.03
				2016	\$241.05
				2015	\$243.00
				2014	\$146.49
				2013	\$120.87
				2012	\$10.57
				2011	\$6.42
				2010	\$5.20
				2009	\$0.35
				2008	\$0.41
				2007	\$0.39
				2005	\$0.18
				2002	\$0.10
				1994	\$0.09
60	0-6036-27102	Interest Revenue		2018	\$54.10
				2017	\$44.65
				2016	\$53.46
				2015	\$72.34
				2014	\$65.24
				2013	\$64.95
				2012	\$4.99
				2011	\$3.49
				2010	\$3.20
				2009	\$0.24
				2008	\$0.33
				2007	\$0.31
				2005	\$0.18
0.0	0.000.07400	B (11) 1B		2002	\$0.12
	0-6036-27103	Refund Interest Revenue		2019	(\$10.73)
60	0-6036-27203	In Lieu Of		2019	\$772.69
			Fund	l Total:	\$3,511.90
			District	t Total:	\$3,511.90
			Totals by Year:	2019	\$761.96
				2018	\$1,293.29
				2017	\$412.68
				2016	\$294.51
				2015	\$315.34
				2014	\$211.73
				2013	\$185.82
				2012	\$15.56
				2011	\$9.91
				2010	\$8.40
				2009	\$0.59
				2008	\$0.74
				2007	\$0.70
				2005	\$0.36
				2002	\$0.22
				1994	\$0.09

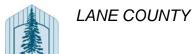


District	Fund	Account	Description		Year	Period Revenue
LAKE CI		JRAL FIRE PROTECTION DIST			_	
	60-6039					
		60-6039-27101	Revenue		2018	\$110.03
					2017	\$34.16
					2016	\$22.96
					2015	\$23.27
					2014	\$11.31
					2013	\$8.95
					2012	\$0.80
					2011	\$0.67
					2010	\$0.56
					2009	\$0.04
					2008	\$0.04
					2007	\$0.03
					2005	\$0.02
					2002	\$0.02
					1994	\$0.01
		60-6039-27102	Interest Revenue		2018	\$4.81
					2017	\$4.17
					2016	\$5.09
					2015	\$6.92
					2014	\$5.05
					2013	\$4.81
					2012	\$0.37
					2011	\$0.35
					2010	\$0.34
					2009	\$0.02
					2008	\$0.03
					2007	\$0.03
					2005	\$0.02
		00 0000 07400	Defend latered Danier		2002	\$0.02
		60-6039-27103	Refund Interest Revenue		2019	(\$0.97)
					d Total:	\$243.93
				Distric	t Total:	\$243.93
				Totals by Year:	2019	(\$0.97)
					2018	\$114.84
					2017	\$38.33
					2016	\$28.05
					2015	\$30.19
					2014	\$16.36
					2013	\$13.76
					2012	\$1.17
					2011	\$1.02
					2010	\$0.90
					2009	\$0.06
					2008	\$0.07
					2007	\$0.06
					2007	\$0.08
					2002	\$0.04
					1994	\$0.01



LANE COUNTY

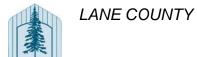
		Account	Description	Year	Period Revenue
LANE FI					
	60-6030	LANE COUNTY FIRE DISTRICT #1			
		60-6030-27101	Revenue	2016	\$494.66
				2015	\$492.49
				2014	\$242.23
				2013	\$197.50
				2012	\$16.66
				2011	\$14.91
				2010	\$12.11
				2009	\$0.78
				2008	\$0.94
				2007	\$0.78
				2005	\$0.36
				2002	\$0.34
				1994	\$0.49
		60-6030-27102	Interest Revenue	2016	\$109.78
				2015	\$146.59
				2014	\$107.90
				2013	\$106.17
				2012	\$7.87
				2011	\$8.11
				2010	\$7.46
				2009	\$0.54
				2008	\$0.73
				2007	\$0.64
				2005	\$0.34
		60-6030-27103	Refund Interest Revenue	2002 2019	\$0.40
		00-0030-27103	Refund interest Revenue		(\$6.67)
	60-6040	LANE FIRE AUTHORITY		Fund Total:	\$1,964.11
	60-6040		Davanua	2010	£4.274.04
		60-6040-27101	Revenue	2018	\$4,371.94
				2017	\$1,322.83
				2016 2015	\$366.32 \$361.64
				2014	\$165.00
				2013 2012	\$137.21 \$11.43
				2012	\$11.43 \$10.06
				2010	\$8.39
				2009	\$0.56
				2009	\$0.65
				2007	\$0.55
				2005	\$0.26
				2002	\$0.25
				1994	\$0.38
		60-6040-27102	Interest Revenue	2018	\$190.93
		55 55 16 E1 16E		2017	\$160.40
				2016	\$81.26
				2015	\$107.64
				2014	\$73.51
				2013	\$73.73
				2012	\$5.40
				2011	\$5.45
				2011	ψο. 10



OREGON	-		110111 09-01-2019 10 09-30-2019		
District	Fund	Account	Description	Year	Period Revenue
		60-6040-27102	Interest Revenue	2010	\$5.17
				2009	\$0.38
				2008	\$0.50
				2007	\$0.45
				2005	\$0.25
				2002	\$0.30
		60-6040-27103	Refund Interest Revenue	2019	(\$30.72)
		60-6040-27203	In Lieu Of	2019	\$972.33
				Fund Total:	\$8,404.45
				District Total:	\$10,368.56
				Totals by Year: 2019	\$934.94
				2018	\$4,562.87
				2017	\$1,483.23
				2016	\$1,052.02
				2015	\$1,108.36
				2014	\$588.64
				2013	\$514.61
				2012	\$41.36
				2011	\$38.53
				2010	\$33.13
				2009	\$2.26
				2008	\$2.82
				2007	\$2.42
				2005	\$1.21
				2002	\$1.29

\$0.87

1994



District Fu	und	Account	Description		Year	Period Revenue
		FIRE PROTECTION DISTRICT				
60	0-6042		D		0040	M 404.44
		60-6042-27101	Revenue		2018	\$101.14
					2017	\$30.51
					2016	\$22.86
					2015	\$23.09
					2014	\$11.79
					2013 2012	\$9.51 \$0.82
					2011 2010	\$0.78
					2010	\$0.62 \$0.04
						\$0.04
					2008 2007	\$0.07 \$0.06
					2007	\$0.03
					2003	\$0.03
		60 6042 27402	Interest Devenue		1994	\$0.03 \$4.44
		60-6042-27102	Interest Revenue		2018	\$4.41
					2017 2016	\$3.70 \$5.08
					2015	\$6.85
					2013	\$5.25
					2014	\$5.23 \$5.13
						\$0.38
					2012	\$0.38 \$0.41
					2011 2010	\$0.41 \$0.38
					2010	\$0.03
					2009	\$0.03
					2008	\$0.04 \$0.05
					2007	\$0.03
					2003	\$0.03
		60-6042-27103	Refund Interest Revenue		2002	(\$0.92)
		60-6042-27103	Refund interest Revenue	_		<u> </u>
					d Total:	\$232.23
				Distric		\$232.23
				Totals by Year:	2019	(\$0.92)
					2018	\$105.55
					2017	\$34.21
					2016	\$27.94
					2015	\$29.94
					2014	\$17.04
					2013	\$14.64
					2012	\$1.20
					2011	\$1.19
					2010	\$1.00
					2009	\$0.07
					2009	\$0.07
					2008	\$0.11
					2005	\$0.06
					2002	\$0.06
					1994	\$0.03

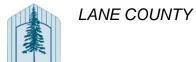


District	Fund	Account	Description		Year	Period Revenue
LOWELL		FIRE PROTECTION DISTRICT				
	60-6044	LOWELL RFPD				
		60-6044-27101	Revenue		2018	\$452.10
					2017	\$136.43
					2016	\$89.16
					2015	\$88.00
					2014	\$42.97
					2013	\$35.19
					2012	\$3.10
					2011	\$2.76
					2010	\$2.43
					2009	\$0.16
					2008	\$0.20
					2007	\$0.17
					2005	\$0.07
					2002	\$0.08
					1994	\$0.09
		60-6044-27102	Interest Revenue		2018	\$19.75
					2017	\$16.54
					2016	\$19.77
					2015	\$26.20
					2014	\$19.13
					2013	\$18.90
					2012	\$1.45
					2011	\$1.48
					2010	\$1.48
					2009	\$0.11
					2008	\$0.16
					2007	\$0.14
					2005	\$0.07
					2002	\$0.10
		60-6044-27103	Refund Interest Revenue		2019	(\$3.88)
				Fund	d Total:	\$974.31
				Distric	t Total:	\$974.31
				Totals by Year:	2019	(\$3.88)
					2018	\$471.85
					2017	\$152.97
					2016	\$108.93
					2015	\$114.20
					2014	\$62.10
					2013	\$54.09
					2012	\$4.55
					2012	\$4.24
					2011	\$3.91
						\$0.27
					2009	
					2008	\$0.36
					2007	\$0.31
					2005	\$0.14
					2002	\$0.18
					1994	\$0.09



LANE COUNTY

District	Fund	Account	Description		Year	Period Revenue
MAPLET	ON FIRE	DEPARTMENT				
	60-6060	MAPLETON FIRE DISTRICT				
		60-6060-27101	Revenue		2018	\$85.63
					2017	\$38.36
					2016	\$25.76
					2015	\$25.37
					2014	\$12.22
					2013	\$10.20
					2012	\$0.88
					2011	\$0.78
					2010	\$0.66
					2009	\$0.04
					2008	\$0.05 \$0.04
					2007 2005	\$0.04 \$0.02
					2003	\$0.02
					1994	\$0.02
		60-6060-27102	Interest Revenue		2018	\$3.73
		00 0000 27 102	interest Nevende		2017	\$4.68
					2016	\$5.71
					2015	\$7.57
					2014	\$5.46
					2013	\$5.48
					2012	\$0.42
					2011	\$0.41
					2010	\$0.40
					2009	\$0.03
					2008	\$0.03
					2007	\$0.03
					2005	\$0.02
					2002	\$0.02
		60-6060-27103	Refund Interest Revenue		2019	(\$1.03)
				Fund	d Total:	\$233.01
				Distric	t Total:	\$233.01
				Totals by Year:	2019	(\$1.03)
					2018	\$89.36
					2017	\$43.04
					2016	\$31.47
					2015	\$32.94
					2014	\$17.68
					2013	\$15.68
					2012	\$1.30
					2011	\$1.19
					2010	\$1.06
					2009	\$0.07
					2008	\$0.08
					2007	\$0.07
					2005	\$0.04
					2002	\$0.04
					1994	\$0.04
					1004	ψ0.02



District	Fund	Account	Description	Year	Period Revenue
MCKEN	ZIE RUR	AL FIRE PROTECTION DISTRICT			
	60-6072	2 MCKENZIE RFPD			
		60-6072-27101	Revenue	2018	\$1,377.52
				2017	\$415.52
				2016	\$275.19
				2015	\$273.96
				2014	\$134.81
				2013	\$111.09
				2012	\$9.42
				2011	\$8.42
				2010	\$6.77
				2009	\$0.49
				2008	\$0.59
				2007	\$0.49
				2005	\$0.23
				2002	\$0.22
				1994	\$0.26
		60-6072-27102	Interest Revenue	2018	\$60.17
				2017	\$50.36
				2016	\$61.06
				2015	\$81.53
				2014	\$60.09
				2013	\$59.75
				2012	\$4.45
				2011	\$4.58
				2010	\$4.16
				2009	\$0.33
				2008	\$0.46
				2007	\$0.41
				2005	\$0.23
				2002	\$0.28
		60-6072-27103	Refund Interest Revenue	2019	(\$11.85)
				Fund Total:	\$2,990.99
	62-607		_	400.	Ac. 2.1
		62-6072-27101	Revenue	1994	\$0.01
				Fund Total:	\$0.01



LANE COUNTY

Fund Revenue Distribution For Period From 09-01-2019 To 09-30-2019

District Fund **Period Revenue** Account Description Year \$2,991.00 **District Total:** 2019 Totals by Year: (\$11.85) 2018 \$1,437.69 2017 \$465.88 2016 \$336.25 2015 \$355.49 2014 \$194.90 2013 \$170.84 2012 \$13.87

2011

2010

2009

2008

2007

2005

2002

1994

\$13.00

\$10.93

\$0.82

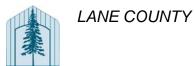
\$1.05

\$0.90

\$0.46

\$0.50

\$0.27



District	Fund	Account	Description		Year	Period Revenue
MOHAW		EY RURAL FIRE PROTECTION DIST				
	60-6045	MOHAWK VALLEY RFPD				
		60-6045-27101	Revenue		2018	\$738.09
					2017	\$182.99
					2016	\$119.87
					2015	\$118.74
					2014	\$58.25
					2013	\$47.22
					2012	\$4.01
					2011	\$3.55
					2010	\$2.87
					2009	\$0.18
					2008	\$0.29
					2007	\$0.23
					2005	\$0.12
					2002	\$0.12
					1994	\$0.11
		60-6045-27102	Interest Revenue		2018	\$32.24
					2017	\$22.19
					2016	\$26.64
					2015	\$35.30
					2014	\$25.94 \$25.37
					2013 2012	\$25.37 \$1.89
					2012	\$1.93
					2011	\$1.76
					2009	\$0.13
					2009	\$0.13
					2007	\$0.19
					2005	\$0.11
					2002	\$0.14
		60-6045-27103	Refund Interest Revenue		2019	(\$5.42)
		00 00 10 27 100		Fund	d Total:	\$1,445.26
					t Total:	\$1,445.26
				Totals by Year:	2019	(\$5.42)
					2018	\$770.33
					2017	\$205.18
					2016	\$146.51
					2015	\$154.04
					2014	\$84.19
					2013	\$72.59
					2012	\$5.90
					2011	\$5.48
					2010	\$4.63
					2009	\$0.31
					2008	\$0.50
					2007	\$0.42
					2005	\$0.23
					2002	\$0.26
					1994	\$0.11
						Ψ



LANE COUNTY

District	Fund	Account	Description		Year	Period Revenue
MONRO	E RURAL	FIRE PROTECTION DISTRICT 5J				
	60-6046	MONROE RFPD				
		60-6046-27101	Revenue		2018	\$29.27
					2017	\$8.89
					2016	\$5.95
					2015	\$6.00
					2014	\$3.00
					2013	\$2.36
					2012	\$0.20
					2011	\$0.18
					2010	\$0.14 \$0.04
					2009 2008	\$0.01 \$0.01
					2008	\$0.01 \$0.01
					1994	\$0.01
		60-6046-27102	Interest Revenue		2018	\$1.29
		00 00 10 27 102	merest revenue		2017	\$1.08
					2016	\$1.34
					2015	\$1.79
					2014	\$1.33
					2013	\$1.28
					2012	\$0.10
					2011	\$0.09
					2010	\$0.09
					2009	\$0.01
					2007	\$0.01
		60-6046-27103	Refund Interest Revenue		2019	(\$0.26)
				Fund	l Total:	\$64.18
				District	t Total:	\$64.18
				Totals by Year:	2019	(\$0.26)
					2018	\$30.56
					2017	\$9.97
					2016	\$7.29
					2015	\$7.79
					2014	\$4.33
					2013	\$3.64
					2012	\$0.30
					2011	\$0.27
					2010	\$0.23
					2009	\$0.02
					2008	\$0.01
					2007	\$0.02
					1994	\$0.01



District Fund	Account	Description	Year	Period Revenue
OREGON DEPT	. OF FORESTRY			_
55-000	0 OREGON DEPT. OF FORESTRY			
	55-0000-27101	Revenue	2018	\$268.30
			2017	\$64.36
			2016	\$43.02
			2015	\$42.98
			2014	\$22.27
			2013	\$20.28
			2012	\$1.72
			2011	\$1.45
			2010	\$1.12
			2009	\$0.08
			2008	\$0.11
			2007	\$0.08
			2005	\$0.04
			2002	\$0.04
			1994	\$0.37
	55-0000-27102	Interest Revenue	2018	\$11.72
			2017	\$7.79
			2016	\$9.58
			2015	\$12.77
			2014	\$9.92
			2013	\$10.91
			2012	\$0.82
			2011	\$0.80
			2010	\$0.69
			2009	\$0.05
			2008	\$0.08
			2007	\$0.06
			2005	\$0.04
			2002	\$0.04
	55-0000-27103	Refund Interest Revenue	2019	(\$1.95)
			Fund Total:	\$529.54
55-000				
	55-0001-27101	Revenue	2018	\$324.76
			2017	\$66.52
			2016	\$45.28
			2015	\$46.47
			2014	\$23.53
			2013	\$20.21
			2012	\$1.74
			2011	\$1.56
			2010	\$1.30
			2009	\$0.09
			2008	\$0.17
			2007	\$0.07
			2005	\$0.04
			2002	\$0.04
	55-0001-27102	Interest Revenue	2018	\$14.20
			2017	\$8.07
			2016	\$10.04
			2015	\$13.86
			2014	\$10.48

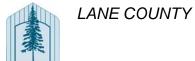


LANE COUNTY

District	Fund	Account	Description	Year	Period Revenue
		55-0001-27102	Interest Revenue	2013	\$10.88
				2012	\$0.83
				2011	\$0.85
				2010	\$0.80
				2009	\$0.06
				2008	\$0.10
				2007	\$0.06
				2005	\$0.04
				2002	\$0.04
		55-0001-27103	Refund Interest Revenue	2019	(\$2.12)
				Fund Total:	\$599.97
	55-0002	OREGON DEPT. OF FORESTRY			
		55-0002-27101	Revenue	2018	\$392.20
				2017	\$133.22
				2016	\$86.93
				2015	\$85.89
				2014	\$43.82
				2013	\$36.50
				2012	\$3.03
				2011	\$2.67
				2010	\$2.11
				2009	\$0.15
				2008	\$0.20
				2007	\$0.15
				2005	\$0.07
				2002	\$0.08
		55-0002-27102	Interest Revenue	2018	\$17.12
		33-0002-27 102	interest itevenue	2017	\$16.18
				2016	\$19.31
				2015	\$25.57
				2014	\$19.49
				2013	\$19.60
				2012	\$1.42
				2011	\$1.44
				2010	\$1.29
				2009	\$0.10
				2008	\$0.14
				2007	\$0.13
				2005	\$0.07
				2002	\$0.08
		55-0002-27103	Refund Interest Revenue	2019	(\$3.71)
				Fund Total:	\$905.25
	55-0003		_		_
		55-0003-27101	Revenue	2018	\$520.11
				2017	\$163.89
				2016	\$111.71
				2015	\$109.04
				2014	\$53.91
				2013	\$45.60
				2012	\$3.95
				2011	\$3.54
				2010	\$2.94
				2010	Ψ2.34



District	Fund	Account	Description	Year	Period Revenue
		55-0003-27101	Revenue	2008	\$0.35
				2007	
				2005	
				2002	
		55-0003-27102	Interest Revenue	2018	
				2017	
				2016	
				2015	
				2014	
				2013	
				2012	
				2011	
				2010	
				2009	
				2008 2007	
				2007	
				2003	
		55-0003-27103	Refund Interest Revenue	2002	
		33-0003-27103	Refulla litterest Revenue	Fund Tota	-
				District Total	: \$3,200.17
				Totals by Year: 2019	
				2018	
				2017	\$479.91
				2016	\$350.65
				2015	\$369.03
				2014	\$207.41
				2013	\$188.46
				2012	\$15.36
				2011	\$14.23
				2010	
				2009	
				2008	
				2007	
				2005	
				2002	
				1994	



District	Fund	Account	Description		Year	Period Revenue
PLEASA	NT HILL	RURAL FIRE PROTECTION DIST				
	60-6048	PLEASANT HILL RFPD				
		60-6048-27101	Revenue		2018	\$370.44
					2017	\$114.28
					2016	\$74.81
					2015	\$74.67
					2014	\$36.27
					2013	\$30.16
					2012	\$2.52
					2011	\$2.19
					2010	\$1.76
					2009	\$0.11
					2008	\$0.14
					2007	\$0.12
					2005	\$0.05
					2002	\$0.06
					1994	\$0.09
		60-6048-27102	Interest Revenue		2018	\$16.21
					2017	\$13.85
					2016	\$16.60
					2015	\$22.24
					2014	\$16.16
					2013	\$16.22
					2012	\$1.19
					2011	\$1.19
					2010	\$1.08
					2009	\$0.08
					2008	\$0.11
					2007	\$0.09
					2005	\$0.05
		00 00 10 07100	Defend latered Develope		2002	\$0.06
		60-6048-27103	Refund Interest Revenue		2019	(\$3.23)
				Fund	d Total:	\$809.57
				Distric	t Total:	\$809.57
				Totals by Year:	2019	(\$3.23)
					2018	\$386.65
					2017	\$128.13
					2016	\$91.41
					2015	\$96.91
					2014	\$52.43
					2013	\$46.38
					2012	\$3.71
					2011	\$3.38
					2010	\$2.84
					2009	\$0.19
					2009	\$0.19
					2008	\$0.25
					2005	\$0.10
					2002	\$0.12
					1994	\$0.09



Fund Revenue Distribution For Period

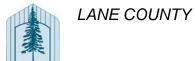
From 09-01-2019 To 09-30-2019

District Fund Account	Description	Year	Period Revenue
SANTA CLARA RURAL FIRE PROTECTION DIST			
60-6052 SANTA CLARA RFPD			
60-6052-27101	Revenue	2018	\$989.43
		2017	\$299.56
		2016	\$198.90
		2015	\$198.73
		2014	\$68.58
		2013	\$89.91
		2012	\$7.54
		2011	\$6.69
		2010	\$5.50
		2009	\$0.35
		2008	\$0.28
		2007	\$0.23
		2005	\$0.11
		2002	\$0.12
	<u> </u>	1994	\$0.20
60-6052-27102	Interest Revenue	2018	\$43.20
		2017	\$36.30
		2016	\$44.13
		2015	\$59.15 \$30.55
		2014	\$30.55
		2013	\$48.34
		2012	\$3.57
		2011	\$3.65
		2010	\$3.39
		2009	\$0.24
		2008	\$0.21 \$0.19
		2007 2005	\$0.19 \$0.11
		2005	\$0.11 \$0.14
60-6052-27103	Refund Interest Revenue	2019	(\$8.32)
60-6052-27103	In Lieu Of	2019	\$61.64
00-0032-27203	III Lieu Oi	-	
		Fund Total:	\$2,192.62
		District Total:	\$2,192.62
		Totals by Year: 2019	\$53.32
		2018	\$1,032.63
		2017	\$335.86
		2016	\$243.03
		2015	\$257.88
		2014	\$99.13
		2013	\$138.25
		2012	\$11.11
		2011	\$10.34
		2010	\$8.89
		2009	\$0.59
		2008	\$0.49
		2007	\$0.42
		2007	\$0.42 \$0.22
		2002	\$0.26 \$0.20
		1994	\$0.20



LANE COUNTY

District	Fund	Account	Description		Year	Period Revenue
SIUSLA	W VALLE	Y FIRE & RESCUE				
	60-6056	SIUSLAW VALLEY FIRE & RESCUE				
		60-6056-27101	Revenue		2018	\$1,835.38
					2017	\$549.30
					2016	\$364.35
					2015	\$364.54
					2014	\$180.52
					2013	\$123.17
					2012	\$9.97
					2011	\$8.84
					2010 2009	\$5.76 \$0.37
					2008	\$0.46
					2007	\$0.38
					2005	\$0.18
					2002	\$0.16
					1994	\$0.10
		60-6056-27102	Interest Revenue		2018	\$80.16
					2017	\$66.60
					2016	\$80.81
					2015	\$108.51
					2014	\$80.44
					2013	\$66.19
					2012	\$4.71
					2011	\$4.81
					2010	\$3.55
					2009 2008	\$0.25 \$0.35
					2007	\$0.33 \$0.31
					2007	\$0.17
					2002	\$0.20
		60-6056-27103	Refund Interest Revenue		2019	(\$15.72)
		60-6056-27203	In Lieu Of		2019	\$367.18
				Fund	Total:	\$4,292.00
				District	_	\$4,292.00
						\$351.46
				Totals by Teal.	2019 2018	\$1,915.54
					2017	\$615.90
					2016	\$445.16
					2015	\$473.05
					2013	\$260.96
					2013	\$189.36
					2013	\$14.68
					2012	\$13.65
					2010	\$9.31
					2009	\$0.62
					2009	\$0.62 \$0.81
					2007	\$0.69 \$0.35
					2005	\$0.35 \$0.36
					2002	\$0.36
					1994	\$0.10



Fund Revenue Distribution For Period

From 09-01-2019 To 09-30-2019

District	Fund	Account	Description	Year	Period Revenue
SOUTH	LANE CO	OUNTY FIRE & RESCUE			
	60-6065		FIRE & RESCUE		
		60-6065-27101	Revenue	2018	\$3,384.06
				2017	\$1,024.03
				2016	\$674.32
				2015	\$555.83
				2014	\$268.93
				2013	\$221.07
				2012	\$13.25
				2011	\$11.74
				2010 2009	\$9.55 \$0.62
				2009	\$0.74
				2007	\$0.74 \$0.62
				2007	\$0.02
		60-6065-27102	Interest Revenue	2018	\$147.75
		00 0000 27 102	interest revende	2017	\$124.17
				2016	\$149.64
				2015	\$165.45
				2014	\$119.78
				2013	\$118.83
				2012	\$6.26
				2011	\$6.37
				2010	\$5.89
				2009	\$0.43
				2008	\$0.56
				2007	\$0.51
				2005	\$0.28
		60-6065-27103	Refund Interest Revenue	2019	(\$28.62)
		60-6065-27203	In Lieu Of	2019	\$1,656.50
				Fund Total:	\$8,638.84
				District Total:	\$8,638.84
				Totals by Year: 2019	\$1,627.88
				2018	\$3,531.81
				2017	\$1,148.20
				2016	\$823.96
				2015	\$721.28
				2014	\$388.71
				2013	\$339.90
				2012	\$19.51
				2011	\$18.11
				2010	\$15.44
				2009	\$1.05
				2009	\$1.30
				2007	\$1.13
				2005	\$0.56



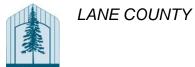
LANE COUNTY

District Fund	Account	Description	Year	Period Revenue
SOUTHERN LAN	IE COUNTY FIRE PROTECT	ION DIS		
60-606	4 SOUTHERN LANE COU	NTY FIRE PROTECTION DISTRICT		
	60-6064-27101	Revenue	2002	\$0.10
			1994	\$0.16
	60-6064-27102	Interest Revenue	2002	\$0.12
			Fund Total:	\$0.38
			District Total:	\$0.38
			Totals by Year: 2002	\$0.22
			1994	\$0.16



LANE COUNTY

District	Fund	Account	Description	Year	Period Revenue
SWISSH	IOME DE	ADWOOD RURAL FIRE PROTECTION			
	60-6068	SWISSHOME DEADWOOD RFPD			
		60-6068-27101	Revenue	2018	\$55.62
				2017	\$16.97
				2016	\$11.26
				2015	\$11.25
				2014	\$5.54
				2013	\$4.62
				2012	\$0.40
				2011	\$0.34
				2010	\$0.29
				2009	\$0.02
				2008	\$0.02
				2007	\$0.02
				2005	\$0.01 \$0.01
		00 0000 07400	Interest Devenue	1994	\$0.01
		60-6068-27102	Interest Revenue	2018	\$2.43
				2017 2016	\$2.04 \$2.50
				2015	\$3.37
				2013	\$3.37 \$2.43
				2013	\$2.49
				2012	\$0.19
				2011	\$0.19
				2010	\$0.17
				2009	\$0.01
				2008	\$0.02
				2007	\$0.02
				2005	\$0.01
				2002	\$0.02
		60-6068-27103	Refund Interest Revenue	2019	(\$0.48)
				Fund Total:	\$121.78
				District Total:	\$121.78
				Totals by Year: 2019	(\$0.48)
				2018	\$58.05
				2017	\$19.01
				2016	\$13.76
				2015	\$14.62
				2014	\$7.97
				2013	\$7.11
				2012	\$0.59
				2012	\$0.53
				2010	\$0.46
				2009	\$0.46
				2008	\$0.04
				2007	\$0.04
				2005	\$0.02
				2002	\$0.02
				1994	\$0.01



Fund Revenue Distribution For Period

From 09-01-2019 To 09-30-2019

District	Fund	Account	Description	Year	Period Revenue
UPPER	MCKENZ	IE RURAL FIRE PROTECTION DIS			
	60-6075	UPPER MCKENZIE RFPD			
		60-6075-27101	Revenue	2018	\$221.74
				2017	\$68.58
				2016	\$45.65
				2015	\$45.70
				2014	\$22.69
				2013	\$18.73
				2012	\$1.11
				2011	\$0.98
				2010	\$0.69
				2009	\$0.04
				2008	\$0.04
				2007	\$0.04
				2005	\$0.02
				2002	\$0.02
				1994	\$0.03
		60-6075-27102	Interest Revenue	2018	\$9.70
				2017	\$8.30
				2016	\$10.15
				2015	\$13.60
				2014	\$10.10
				2013	\$10.07
				2012	\$0.53
				2011	\$0.52
				2010	\$0.42
				2009	\$0.03
				2008	\$0.03
				2007	\$0.03
				2005	\$0.02
				2002	\$0.02
		60-6075-27103	Refund Interest Revenue	2019	(\$1.95)
				Fund Total:	\$487.63
				District Total:	\$487.63
			То	tals by Year: 2019	(\$1.95)
				2018	\$231.44
				2017	\$76.88
				2016	\$55.80
				2015	\$59.30
				2014	\$32.79
				2013	\$28.80
				2012	\$1.64
				2011	\$1.50
				2010	\$1.11
				2009	\$0.07
				2008	\$0.07
				2007	\$0.07
				2005	\$0.04
				2002	\$0.04
				1994	\$0.03
				1004	ψ0.03



LANE COUNTY

District	Fund	Account	Description	Y	ear	Period Revenue
WILLAK	ENZIE R	URAL FIRE PROTECTION DIST				
	60-6080	WILLAKENZIE RFPD				
		60-6080-27101	Revenue	20	018	\$538.82
				20	017	\$162.80
					016	\$107.79
				20	015	\$108.33
				20	014	\$54.13
					013	\$46.76
					012	\$3.99
					011	\$3.53
					010	\$2.90
					009	\$0.19
					800	\$0.22
					007	\$0.19
					005	\$0.09
					002	\$0.08
					994	\$0.12
		60-6080-27102	Interest Revenue		018	\$23.55
					017	\$19.73
					016	\$23.89
					015	\$32.24
					014	\$24.13
					013	\$25.09
					012	\$1.87
					011	\$1.91
					010	\$1.78
					009	\$0.13
					800	\$0.18
					007	\$0.16
					005	\$0.09
			54.44		002	\$0.10
		60-6080-27103	Refund Interest Revenue		019	(\$4.66)
		60-6080-27203	In Lieu Of	20	019	\$34.97
				Fund To	otal:	\$1,215.10
				District To	otal:	\$1,215.10
					019	\$30.31
					018	\$562.37
				20	017	\$182.53
				20	016	\$131.68
				20	015	\$140.57
					014	\$78.26
					013	\$71.85
					012	\$5.86
					011	\$5.44
					010	\$4.68
					009	\$0.32
					009	\$0.32 \$0.40
					007	\$0.35
					005	\$0.18
					002	\$0.18
				19	994	\$0.12



Fund Revenue Distribution For Period

From 09-01-2019 To 09-30-2019

District	Fund	Account	Description		Year	Period Revenue
ZUMWAI		L FIRE PROTECTION DISTRICT				
	60-6084					
		60-6084-27101	Revenue		2018	\$302.58
					2017	\$90.75
					2016	\$61.84
					2015	\$59.08
					2014	\$28.42
					2013	\$23.43
					2012	\$1.92
					2011	\$1.70
					2010	\$1.39
					2009	\$0.09
					2008	\$0.12
					2007	\$0.09 \$0.05
					2005 2002	\$0.05 \$0.04
		60-6084-27102	Interest Revenue		1994 2018	\$0.08 \$13.23
		60-6064-27102	interest Revenue		2016	\$13.23 \$11.04
					2017	\$11.04 \$13.72
					2015	\$13.72 \$17.59
					2013	\$12.63
					2013	\$12.58
					2012	\$0.92
					2011	\$0.93
					2010	\$0.86
					2009	\$0.06
					2008	\$0.09
					2007	\$0.08
					2005	\$0.05
					2002	\$0.06
		60-6084-27103	Refund Interest Revenue		2019	(\$2.60)
				Fund	d Total:	\$652.82
				Distric	t Total:	\$652.82
				Totals by Year:	2019	(\$2.60)
					2018	\$315.81
					2017	\$101.79
					2016	\$75.56
					2015	\$76.67
					2014	\$41.05
					2013	\$36.01
					2012	\$2.84
					2012	\$2.63
					2010	\$2.03
					2009	\$0.15 \$0.21
					2008	\$0.21
					2007	\$0.17
					2005	\$0.10
					2002	\$0.10
					1994	\$0.08



LANE COUNTY

District	Fund	Account	Description		Year	Period Revenue
FERN RI	DGE LIB	RARY DISTRICT				
	69-6925	FERN RIDGE LIBRARY DISTRICT				
		69-6925-27101	Revenue		2018	\$638.74
					2017	\$193.37
					2016	\$108.95
					2015	\$106.32
					2014	\$51.69
					2013	\$40.68
					2012	\$3.53
					2011	\$3.24
					2010	\$2.67
					2009 2008	\$0.17 \$0.21
					2008	\$0.21 \$0.17
					2007	\$0.07
					2002	\$0.06
					1994	\$0.07
		69-6925-27102	Interest Revenue		2018	\$27.88
		00 0020 27 102	miorest revenue		2017	\$23.46
					2016	\$24.21
					2015	\$31.68
					2014	\$23.03
					2013	\$21.87
					2012	\$1.65
					2011	\$1.74
					2010	\$1.65
					2009	\$0.12
					2008	\$0.16
					2007	\$0.15
					2005	\$0.07
					2002	\$0.08
		69-6925-27103	Refund Interest Revenue		2019	(\$5.23)
		69-6925-27203	In Lieu Of		2019	\$378.90
				Fund	l Total:	\$1,681.36
				Distric	t Total:	\$1,681.36
				Totals by Year:	2019	\$373.67
					2018	\$666.62
					2017	\$216.83
					2016	\$133.16
					2015	\$138.00
					2014	\$74.72
					2013	\$62.55
					2012	\$5.18
					2011	\$4.98
					2010	\$4.32
					2009	\$0.29
					2008	\$0.37
					2007	\$0.32
					2005	\$0.14
					2002	\$0.14
					1994	\$0.07
						Ψ0.01



District	Fund	Account	Description		Year	Period Revenue
LANE LI	BRARY [DISTRICT				_
	69-6950	LANE LIBRARY DISTRICT				
		69-6950-27101	Revenue		2018	\$397.95
					2017	\$118.28
					2016	\$77.91
					2015	\$77.34
					2014	\$37.86
					2013	\$31.40
					2012	\$2.66
					2011	\$2.31
					2010	\$1.89
					2009	\$0.12
					2008	\$0.14
					2007	\$0.12
					2005	\$0.05
		69-6950-27102	Interest Revenue		2018	\$17.38
					2017	\$14.34
					2016	\$17.29
					2015	\$23.02
					2014	\$16.85
					2013	\$16.88
					2012	\$1.25
					2011	\$1.25
					2010	\$1.16
					2009	\$0.08
					2008	\$0.11
					2007	\$0.09
		00 0050 07400	Defendation of December		2005	\$0.05
		69-6950-27103	Refund Interest Revenue		2019	(\$3.36)
		69-6950-27203	In Lieu Of		2019	\$202.15
				Fund	d Total:	\$1,056.57
				Distric	t Total:	\$1,056.57
				Totals by Year:	2019	\$198.79
					2018	\$415.33
					2017	\$132.62
					2016	\$95.20
					2015	\$100.36
					2014	\$54.71
					2013	\$48.28
					2012	\$3.91
					2012	\$3.56
					2010	\$3.05
					2009	\$0.20
					2008	\$0.25
					2007	\$0.21
					2005	\$0.10



LANE COUNTY

District	Fund	Account	Description		Year	Period Revenue
SIUSLAV	N PUBLI	C LIBRARY DISTRICT				
	69-6975	SIUSLAW PUBLIC LIBRARY DISTRIC	T .			
		69-6975-27101	Revenue		2018	\$918.86
					2017	\$277.32
					2016	\$183.39
					2015	\$183.64
					2014	\$91.00
					2013	\$75.73
					2012	\$6.46
					2011	\$5.77
					2010	\$4.74
					2009	\$0.30
					2008	\$0.41
					2007	\$0.35
					2005	\$0.16
					2002	\$0.16
		00.0075.07400			1994	\$0.24
		69-6975-27102	Interest Revenue		2018	\$40.13
					2017	\$33.63
					2016	\$40.68
					2015	\$54.65 \$40.54
					2014 2013	\$40.54 \$40.70
					2013	\$3.06
					2012	\$3.00 \$3.15
					2011	\$2.93
					2009	\$0.21
					2008	\$0.32
					2007	\$0.28
					2005	\$0.16
					2002	\$0.18
		69-6975-27103	Refund Interest Revenue		2019	(\$7.92)
		69-6975-27203	In Lieu Of		2019	\$166.50
				Fund	l Total:	\$2,167.73
				Distric	t Total:	\$2,167.73
				Totals by Year:	2019	\$158.58
					2018	\$958.99
					2017	\$310.95
					2016	\$224.07
					2015	\$238.29
					2014	\$131.54
					2013	\$116.43
					2012	\$9.52
					2011	\$8.92
					2010	\$7.67
					2009	\$0.51
					2008	\$0.73
					2007	\$0.63
					2007	\$0.32
					2003	\$0.34
					1994	\$0.24



LANE COUNTY

District	Fund	Account	Description	Yea	ar Period Revenue
RIVER F		RK & RECREATION DISTRICT			
	70-7010	RIVER ROAD PARK & RECRI	EATION DISTRICT		
		70-7010-27101	Revenue	201	
				201	
				201	16 \$361.83
				201	
				201	14 \$195.31
				201	
				201	
				201	
				201	
				200	
				200	
				200	
				200	
				200	
				199	
		70-7010-27102	Interest Revenue	201	
				201	
				201	
				201	
				201	
				201	
				201	
				201	
				201	
				200	
				200	
				200	
				200	
				200	
		70-7010-27103	Refund Interest Revenue	201	
		70-7010-27203	In Lieu Of	201	19 \$342.94
				Fund Tot	*al: \$4,330.78
				District Tot	:al: \$4,330.78
				Totals by Year: 201	19 \$327.24
				201	18 \$1,887.19
				201	17 \$609.59
				201	16 \$442.09
				201	
				201	
				201	
				201	
				201	
				201	
				200	
				200	
				200	
				200	
				200	
				199	94 \$0.47



LANE COUNTY

District	Fund	Account	Description	Year	Period Revenue
WILLAM		ARK & RECREATION DISTR			
	70-7020				A
		70-7020-27101	Revenue	2018	
				2017	
				2016	· ·
				2015	
				2014	· ·
				2013	
				2012	
				2011	
				2010	
				2009	
				2008	
				2007 2005	
				2002	
		70-7020-27102	Interest Revenue	1994 2018	
		70-7020-27102	interest Revenue	2016	
				2017	
				2010	
				2013	
				2013	
				2013	
				2012	
				2010	
				2009	
				2008	
				2007	
				2007	
				2002	
		70-7020-27103	Refund Interest Revenue	2019	
		70-7020-27203	In Lieu Of	2019	
		70 7020 27200	2.00 01	Fund Tota	
					-
				District Tota	
				Totals by Year: 2019	
				2018	
				2017	
				2016	
				2015	\$2,803.25
				2014	\$1,608.39
				2013	\$1,431.79
				2012	
				2011	
				2010	
				2009	
				2008	
				2007	
				2007	
				2005	
				2002	\$3.58



LANE COUNTY

OREGON	-	Г	rom 09-01-2019 10 09-30-2019			
District	Fund	Account	Description		Year	Period Revenue
ALSEA S	SCHOOL	DISTRICT 7J				
	45-4114	ALSEA SCHOOL DISTRICT 7J				
		45-4114-27101	Revenue		2018	\$9.05
					2017	\$2.73
					2016	\$1.81
					2015	\$1.80
					2014	\$0.90
					2013	\$0.72
					2012	\$0.06
					2011	\$0.05
					2010	\$0.05
		45-4114-27102	Interest Revenue		2018	\$0.60
					2017	\$0.55
					2016	\$0.52
					2015	\$0.73
					2014	\$0.50
					2013	\$0.50
					2012	\$0.05
					2011	\$0.05
					2010	\$0.04
		45-4114-27103	Refund Interest Revenue		2019	(\$0.09)
				Fund	d Total:	\$20.62
				Distric	t Total:	\$20.62
				Totals by Year:	2019	(\$0.09)
					2018	\$9.65
					2017	\$3.28
					2016	\$2.33
					2015	\$2.53
					2014	\$1.40
					2013	\$1.22
					2012	\$0.11
					2011	\$0.10
					2010	\$0.09
					_0.0	ψ0.00



District	Fund	Account	Description	Year	Period Revenue
BETHEL	. ѕсноо	L DISTRICT 52			
	45-4052	BETHEL SCHOOL DISTRICT 52			
		45-4052-27101	Revenue	2018	\$15,074.73
				2017	\$4,469.57
				2016	\$2,877.79
				2015	\$3,842.60
				2014	\$1,877.93
				2013	\$1,524.13
				2012	\$131.28
				2011	\$115.78
				2010	\$95.39
				2009	\$7.07
				2008	\$8.69
				2007	\$6.85
				2005	\$3.24
				2002	\$3.28
				1994	\$4.39
		45-4052-27102	Interest Revenue	2018	\$1,028.80
				2017	\$847.16
				2016	\$838.66
				2015	\$1,550.69
				2014	\$1,044.72
				2013	\$1,045.08
				2012	\$96.96
				2011	\$98.24
				2010	\$91.73
				2009	\$7.59
				2008	\$10.13
				2007	\$8.87
				2005	\$4.82
				2002	\$6.10
		45-4052-27103	Refund Interest Revenue	2019	(\$130.71)
		45-4052-27203	In Lieu Of	2019	\$663.53
				Fund Total:	\$37,255.09
	47-4521	BETHEL SCHOOL DISTRICT 52 BON	ID		
		47-4521-27101	Revenue	2018	\$4,665.44
				2017	\$1,428.10
				2016	\$929.83
		47-4521-27102	Interest Revenue	2018	\$318.41
				2017	\$270.68
				2016	\$271.01
		47-4521-27103	Refund Interest Revenue	2019	(\$36.61)
		47-4521-27203	In Lieu Of	2019	\$202.33
				Fund Total:	\$8,049.19



LANE COUNTY

Fund Revenue Distribution For Period From 09-01-2019 To 09-30-2019

District Fund Account Description Year **Period Revenue District Total:** \$45,304.28 \$698.54 Totals by Year: 2019 2018 \$21,087.38 2017 \$7,015.51 2016 \$4,917.29 2015 \$5,393.29 2014 \$2,922.65

2013

2012

2011

2010

2009

2008

2007

2005

2002

1994

\$2,569.21

\$228.24

\$214.02

\$187.12

\$14.66

\$18.82

\$15.72

\$8.06

\$9.38

\$4.39



LANE COUNTY

District Fund	Account	Description		Year	Period Revenue
BLACHLY SCHO	OL DISTRICT 90				
45-4090	BLACHLY SCHOOL DISTRICT				
	45-4090-27101	Revenue		2018	\$280.37
				2017	\$84.82
				2016	\$56.19
				2015	\$56.59
				2014	\$27.49
				2013	\$22.08
				2012	\$1.93
				2011	\$1.67
				2010	\$1.41
				2009	\$0.09
				2008	\$0.12
				2007	\$0.09
				2005	\$0.05 \$0.04
				2002	\$0.04 \$0.13
	45-4090-27102	Interest Revenue		1994 2018	\$0.12 \$19.15
	45-4090-27 102	interest Revenue		2016	\$19.13 \$16.09
				2016	\$16.37
				2015	\$22.81
				2014	\$15.29
				2013	\$15.16
				2012	\$1.43
				2011	\$1.42
				2010	\$1.36
				2009	\$0.10
				2008	\$0.14
				2007	\$0.13
				2005	\$0.07
				2002	\$0.08
	45-4090-27103	Refund Interest Revenue		2019	(\$2.42)
			Fund	d Total:	\$640.24
			Distric	t Total:	\$640.24
			Totals by Year:	2019	(\$2.42)
				2018	\$299.52
				2017	\$100.91
				2016	\$72.56
				2015	\$79.40
				2014	\$42.78
				2013	\$37.24
				2012	\$3.36
				2011	\$3.09
				2010	\$2.77
				2009	\$0.19
				2008	\$0.26
				2007	\$0.22
				2005	\$0.12
				2002	\$0.12
				1994	\$0.12
				1334	φυ.12



LANE COUNTY

District	Fund	Account	Description		Year	Period Revenue
CRESW	ELL SCH	IOOL DISTRICT 40				
	45-4040	CRESWELL SCHOOL DISTRICT 40				
		45-4040-27101	Revenue		2018	\$4,719.72
					2017	\$1,420.72
					2016	\$1,043.30
					2015	\$1,041.74
					2014	\$522.74
					2013	\$427.64
					2012	\$36.61
					2011	\$32.63
					2010	\$26.52
					2009	\$1.70
					2008	\$2.12
					2007	\$1.69
					2005	\$0.65
					2002	\$0.64
		45 4040 27402	Interest Devenue		1994	\$0.76
		45-4040-27102	Interest Revenue		2018 2017	\$322.12 \$269.30
					2017	\$209.30 \$304.05
					2015	\$420.43
					2014	\$290.76
					2013	\$293.24
					2012	\$27.04
					2011	\$27.68
					2010	\$25.50
					2009	\$1.82
					2008	\$2.51
					2007	\$2.19
					2005	\$0.97
					2002	\$1.20
		45-4040-27103	Refund Interest Revenue		2019	(\$42.01)
		45-4040-27203	In Lieu Of		2019	\$2,405.31
				Fund	l Total:	\$13,631.29
				District	t Total:	\$13,631.29
				Totals by Year:	2019	\$2,363.30
					2018	\$5,041.84
					2017	\$1,690.02
					2016	\$1,347.35
					2015	\$1,462.17
					2014	\$813.50
					2013	\$720.88
					2012	\$63.65
					2011	\$60.31
					2010	\$52.02
					2009	\$3.52
					2008	\$4.63
					2007	\$3.88
					2005	\$1.62
					2002	\$1.84
					1994	\$0.76
						ψ0.1 0



LANE COUNTY

				Period Revenue
45	PLEGATE-LORANE SCHOOL DISTR			
		ANE SCHOOL DISTRICT 66		
	45-4066-27101	Revenue	2018	\$1,589.99
			2017	\$460.55
			2016	\$259.39
			2015	\$250.77
			2014	\$120.87
			2013 2012	\$98.29 \$8.31
			2012	\$8.12
			2010	\$6.12 \$6.82
			2009	\$0.46
			2008	\$0.58
			2007	\$0.48
			2005	\$0.21
			2002	\$0.24
			1994	\$0.40
	45-4066-27102	Interest Revenue	2018	\$108.52
			2017	\$87.28
			2016	\$75.57
			2015	\$101.21
			2014	\$67.25
			2013	\$67.38
			2012	\$6.14
			2011	\$6.90
			2010	\$6.56
			2009	\$0.49
			2008	\$0.69
			2007	\$0.62
			2005	\$0.32
	45,4000,07400	Defeat distance Deserve	2002	\$0.46
	45-4066-27103	Refund Interest Revenue	2019	(\$12.57)
			Fund Total:	\$3,322.30
			District Total:	\$3,322.30
			Totals by Year: 2019	(\$12.57)
			2018	\$1,698.51
			2017	\$547.83
			2016	\$334.96
			2015	\$351.98
			2014	\$188.12
			2013	\$165.67
			2012	\$14.45
			2011	\$15.02
			2010	\$13.38
			2009	\$0.95
			2008	\$1.27
			2007	\$1.10
			2007	\$0.53
			2002	\$0.70
			1994	\$0.40



LANE COUNTY

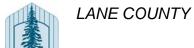
District	Fund	Account	Description		Year	Period Revenue
EUGENE	SCHOO	OL DISTRICT 4J				_
	45-4004	EUGENE SCHOOL DISTRICT 4J				
		45-4004-27101	Revenue		2018	\$105,540.61
					2017	\$31,098.15
					2016	\$20,173.57
					2015	\$19,996.58
					2014	\$9,699.50
					2013	\$7,755.76
					2012	\$614.54
					2011	\$573.58
					2010	\$481.19
					2009	\$33.69
					2008	\$40.12
					2007	\$33.34
					2005	\$15.63
					2002	\$14.18
					1994	\$22.09
		45-4004-27102	Interest Revenue		2018	\$7,202.81
					2017	\$5,894.16
					2016	\$5,879.27
					2015	\$8,069.85
					2014	\$5,396.10
					2013	\$5,317.99
					2012	\$453.87
					2011	\$486.73
					2010	\$462.73
					2009	\$36.16
					2008	\$47.70
					2007	\$43.14
					2005	\$23.22
					2002	\$26.39
		45-4004-27103	Refund Interest Revenue		2019	(\$883.92)
		45-4004-27203	In Lieu Of		2019	\$27,850.18
				Fund	d Total:	\$262,398.91
				Distric	t Total:	\$262,398.91
				Totals by Year:	2019	\$26,966.26
					2018	\$112,743.42
					2017	\$36,992.31
					2016	\$26,052.84
					2015	\$28,066.43
					2014	\$15,095.60
					2013	\$13,073.75
					2012	\$1,068.41
					2011	\$1,060.31
					2010	\$943.92
					2009	\$69.85
					2009	\$87.82
					2008	
						\$76.48
					2005	\$38.85
					2002	\$40.57
					1994	\$22.09



Fund Revenue Distribution For Period

From 09-01-2019 To 09-30-2019

District	Fund	Account	Description		Year	Period Revenue
FERN RI	IDGE SCI	HOOL DISTRICT 28J				
	45-4028	FERN RIDGE SCHOOL DISTRICT 28J				
		45-4028-27101	Revenue		2018	\$5,978.37
					2017	\$1,794.64
					2016	\$1,172.32
					2015	\$1,171.89
					2014	\$570.05
					2013	\$471.99
					2012	\$39.50
					2011	\$35.61
					2010	\$28.77
					2009	\$1.84
					2008	\$2.24
					2007	\$1.77
					2005	\$0.88
					2002	\$0.84
					1994	\$1.12
		45-4028-27102	Interest Revenue		2018	\$408.00
					2017	\$340.13
					2016	\$341.68
					2015	\$472.93
					2014	\$317.13
					2013	\$323.64
					2012	\$29.17
					2011	\$30.21
					2010	\$27.68
					2009	\$1.97
					2008	\$2.61
					2007	\$2.30
					2005	\$1.31
					2002	\$1.54
		45-4028-27103	Refund Interest Revenue		2019	(\$50.98)
		45-4028-27203	In Lieu Of		2019	\$3,432.08
				Fund	d Total:	\$16,953.23
				Distric	t Total:	\$16,953.23
				Totals by Year:	2019	\$3,381.10
					2018	\$6,386.37
					2017	\$2,134.77
					2016	\$1,514.00
					2015	\$1,644.82
					2014	\$887.18
					2013	\$795.63
					2012	\$68.67
					2011	\$65.82
					2010	\$56.45
					2009	\$3.81
					2008	\$4.85
					2007	\$4.07
					2005	\$2.19
					2002	\$2.38
					1994	\$1.12
						* -



District	Fund	Account	Description	Year	Period Revenue
HARRIS	BURG S	CHOOL DISTRICT 7			
	45-4055	HARRISBURG SCHOOL D	ISTRICT/WYATT		
		45-4055-27101	Revenue	1994	\$0.03
				Fund Total:	\$0.03
	45-4155	HARRISBURG SCHOOL D	ISTRICT		
		45-4155-27101	Revenue	2018	\$216.31
				2017	\$62.85
				2016	\$41.68
				2015	\$42.65
				2014	\$20.81
				2013	\$16.58
				2012	\$1.49
				2011	\$1.30
				2010	\$1.07
				2009	\$0.07
				2008	\$0.08
				2007	\$0.07
				2005	\$0.03
				2002	\$0.04
				1994	\$0.03
		45-4155-27102	Interest Revenue	2018	\$14.76
				2017	\$11.91
				2016	\$12.13
				2015	\$17.24
				2014	\$11.59
				2013	\$11.36
				2012	\$1.10
				2011	\$1.11
				2010	\$1.03
				2009	\$0.07
				2008	\$0.11
				2007	\$0.09
				2005	\$0.05
				2002	\$0.06
		45-4155-27103	Refund Interest Revenue	2019	(\$1.81)
				Fund Total:	\$485.86



LANE COUNTY

Fund Revenue Distribution For Period From 09-01-2019 To 09-30-2019

District Fund Account Description Year **Period Revenue** \$485.89 **District Total:** 2019 Totals by Year: (\$1.81) 2018 \$231.07 2017 \$74.76 2016 \$53.81 2015 \$59.89 2014 \$32.40 2013 \$27.94 2012 \$2.59 2011 \$2.41 2010 \$2.10 2009 \$0.14 \$0.19

2008 2007

2005

2002

1994

\$0.16

\$0.08

\$0.10

\$0.06



LANE COUNTY

District	Fund	Account	Description	Year	Period Revenue
JUNCTIC		SCHOOL DISTRICT 69			
	45-4069				
		45-4069-27101	Revenue	2018	\$6,530.50
				2017	\$1,954.13
				2016	\$1,283.62
				2015	\$943.42
				2014	\$461.51
				2013	\$366.17
				2012	\$30.98
				2011	\$27.59
				2010	\$22.61
				2009	\$1.48
				2008	\$1.80
				2007	\$1.45
				2005	\$0.69
				2002	\$0.88 \$1.79
		45-4069-27102	Interest Revenue	1994 2018	\$1.79 \$445.65
		43-4009-27102	interest Revenue	2017	\$370.39
				2016	\$374.10
				2015	\$380.74
				2014	\$256.75
				2013	\$251.08
				2012	\$22.87
				2011	\$23.42
				2010	\$21.75
				2009	\$1.59
				2008	\$2.11
				2007	\$1.88
				2005	\$1.02
				2002	\$1.62
		45-4069-27103	Refund Interest Revenue	2019	(\$54.29)
		45-4069-27203	In Lieu Of	2019	\$2,983.07
				Fund Total:	\$16,712.37
				District Total:	\$16,712.37
				Totals by Year: 2019	\$2,928.78
				2018	\$6,976.15
				2017	\$2,324.52
				2016	\$1,657.72
				2015	\$1,324.16
				2014	\$718.26
				2013	\$617.25
				2012	\$53.85
				2011	\$51.01
				2010	\$44.36
				2009	\$3.07
				2008	\$3.91
				2007	\$3.33
				2007	\$3.33 \$1.71
					\$2.50
				2002	
				1994	\$1.79



LANE COUNTY

District	Fund	Account	Description	Year	Period Revenue
LANE C	OMMUNI	TY COLLEGE			
	48-4180	LANE COMMUNITY COLLEGE			
		48-4180-27101	Revenue	2018	\$25,897.62
				2017	\$7,776.31
				2016	\$5,075.40
				2015	\$4,932.64
				2014	
				2013	
				2012	
				2011	\$159.63
				2010	
				2009	
				2008	
				2007	
				2005	
				2002	
		40,4400,07400	Latera et Davis eve	1994	
		48-4180-27102	Interest Revenue	2018	
				2017 2016	
				2015	· ·
				2013	
				2014	
				2013	
				2012	\$135.46
				2010	
				2009	
				2008	
				2007	
				2005	
				2002	
		48-4180-27103	Refund Interest Revenue	2019	
		48-4180-27203	In Lieu Of	2019	\$7,768.16
				Fund Total	: \$66,327.31
				District Total	: \$66,327.31
				Totals by Year: 2019	\$7,546.75
				2018	
				2017	
				2016	
				2015	
				2013	
				2014	
				2013	
				2012	\$295.09
				2010	
				2009	
				2008	
				2007	
				2005	
				2002	
				1994	\$5.65



LANE COUNTY

District	Fund	Account	Description	,	Year	Period Revenue
LANE E		ON SERVICE DISTRICT				
	05-0000					
		05-0000-27101	Revenue		2018	\$6,792.96
					2017	\$2,035.84
					2016	\$1,334.79
					2015	\$1,332.31
					2014	\$651.62
					2013	\$529.49
					2012	\$45.03
					2011	\$40.22
					2010	\$32.87
					2009	\$2.17
					2008	\$2.59
					2007	\$2.16
					2005	\$1.02
					2002	\$0.98
		05.0000.07400	1		1994	\$2.02
		05-0000-27102	Interest Revenue		2018	\$463.57
					2017	\$385.86
					2016	\$389.01
					2015	\$537.66
					2014	\$362.51
					2013	\$363.08
					2012	\$33.25
					2011	\$34.12
					2010	\$31.62
					2009	\$2.33
					2008	\$3.09
					2007	\$2.80
					2005	\$1.52
		05 0000 27102	Refund Interest Revenue		2002	\$1.82 (\$57.05)
		05-0000-27103 05-0000-27203	In Lieu Of		2019 2019	(\$57.95)
		05-0000-27203	In Lieu Oi			\$2,038.83
				Fund 1	_	\$17,399.19
				District 1	Total:	\$17,399.19
				Totals by Year: 2		\$1,980.88
					2018	\$7,256.53
				2	2017	\$2,421.70
				2	2016	\$1,723.80
				2	2015	\$1,869.97
				2	2014	\$1,014.13
				2	2013	\$892.57
					2012	\$78.28
					2011	\$74.34
					2010	\$64.49
					2009	\$4.50
					2008	\$5.68
					2007	\$3.08 \$4.96
					2005	\$2.54
					2002	\$2.80
					1994	\$2.02



LANE COUNTY

District	Fund	Account	Description	Year	Period Revenue
LINCOL	N COUN	TY SCHOOL DISTRICT 143			
	45-414	3 LINCOLN COUNTY SCHO	OOL DISTRICT		
		45-4143-27101	Revenue	2018	\$230.37
				2017	\$69.22
				2016	\$45.72
				2015	\$46.40
				2014	\$22.40
				2013	\$18.37
				2012	\$1.54
				2011	\$1.50
				2010	\$1.24
				2009	\$0.08
				2008	\$0.10
				2007	\$0.07
				2005	\$0.04
				2002	\$0.04
				1994	\$0.06
		45-4143-27102	Interest Revenue	2018	\$15.74
				2017	\$13.10
				2016	\$13.34
				2015	\$18.76
				2014	\$12.46
				2013	\$12.61
				2012	\$1.15
				2011	\$1.28
				2010	\$1.19
				2009	\$0.09
				2008	\$0.11
				2007	\$0.09
				2005	\$0.05
				2002	\$0.06
		45-4143-27103	Refund Interest Revenue	2019	(\$1.98)
				Fund Total:	\$525.20
	45-416	5 LINCOLN COUNTY SCHO	OOL DISTRICT 165		
		45-4165-27101	Revenue	1994	\$0.01
				Fund Total:	\$0.01



LANE COUNTY

Fund Revenue Distribution For Period From 09-01-2019 To 09-30-2019

District Fund Account Description Year **Period Revenue** \$525.21 **District Total:** Totals by Year: 2019 (\$1.98)2018 \$246.11 2017 \$82.32 2016 \$59.06 2015 \$65.16 2014 \$34.86 2013 \$30.98 2012 \$2.69 2011 \$2.78 2010 \$2.43 2009 \$0.17 \$0.21 2008 2007 \$0.16 2005 \$0.09

2002

1994

\$0.10

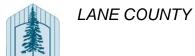
\$0.07



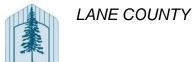
Fund Revenue Distribution For Period

From 09-01-2019 To 09-30-2019

District	Fund	Account	Description		Year	Period Revenue
LINN-BEN	NTON-LI	NCOLN ESD				
	45-4170	LINN-BENTON-LINCOLN ESD				
		45-4170-27101	Revenue		2018	\$27.54
					2017	\$8.36
					2016	\$5.51
					2015	\$5.57
					2014	\$2.69
					2013	\$2.17
					2012	\$0.18
					2011	\$0.18
					2010	\$0.14
					2009	\$0.01
					2008	\$0.01
					2007	\$0.01
					1994	\$0.01
		45-4170-27102	Interest Revenue		2018	\$1.90
					2017	\$1.59
					2016	\$1.61
					2015	\$2.26
					2014	\$1.52
					2013	\$1.49
					2012	\$0.14
					2011	\$0.15
					2010	\$0.13
					2009	\$0.01
					2008	\$0.01
					2007	\$0.01
		45-4170-27103	Refund Interest Revenue		2019	(\$0.23)
				Fund	l Total:	\$62.97
				Distric	t Total:	\$62.97
				Totals by Year:	2019	(\$0.23)
					2018	\$29.44
					2017	\$9.95
					2016	\$7.12
					2015	\$7.83
					2014	\$4.21
					2013	\$3.66
					2012	\$0.32
					2012	\$0.33
					2011	\$0.27
						\$0.02
					2009	
					2008	\$0.02
					2007	\$0.02
					1994	\$0.01



District Fund	Account	Description		Year	Period Revenue
LOWELL SCHOOL	DL DISTRICT 71				
45-407 ²	1 LOWELL SCHOOL DISTRICT 71				
	45-4071-27101	Revenue		2018	\$1,327.92
				2017	\$328.58
				2016	\$204.36
				2015	\$200.91
				2014	\$96.22
				2013	\$78.03
				2012	\$7.03
				2011	\$6.23
				2010	\$4.98
				2009	\$0.33
				2008	\$0.40
				2007	\$0.34
				2005	\$0.16
				2002	\$0.16
				1994	\$0.29
	45-4071-27102	Interest Revenue		2018	\$90.64
				2017	\$62.25
				2016	\$59.59
				2015 2014	\$81.05 \$53.53
				2014	\$53.54
				2013	\$5.20
				2012	\$5.29
				2010	\$4.80
				2009	\$0.36
				2008	\$0.48
				2007	\$0.43
				2005	\$0.23
				2002	\$0.31
	45-4071-27103	Refund Interest Revenue		2019	(\$9.56)
			Fund	d Total:	\$2,664.08
			Distric	t Total:	\$2,664.08
			Totals by Year:	2019	(\$9.56)
				2018	\$1,418.56
				2017	\$390.83
				2016	\$263.95
				2015	\$281.96
				2014	\$149.75
				2013	\$131.57
				2012	\$12.23
				2011	\$11.52
				2010	\$9.78
				2009	\$0.69
				2009	\$0.88
				2007	\$0.77
				2007	\$0.77
				2003	\$0.47
				1994	\$0.47
				1994	Φυ.29



District	Fund	Account	Description		Year	Period Revenue
MAPLET	ON SCH	OOL DISTRICT 32				
	45-4032					
		45-4032-27101	Revenue		2018	\$794.26
					2017	\$240.17
					2016	\$157.32
					2015	\$122.42
					2014	\$58.73
					2013	\$49.10
					2012	\$4.31
					2011	\$3.82
					2010	\$3.26
					2009	\$0.22
					2008	\$0.28
					2007	\$0.22
					2005	\$0.11
					2002	\$0.10
		45 4000 07400	Leterant Develope		1994	\$0.27
		45-4032-27102	Interest Revenue		2018	\$54.18 \$45.53
					2017	\$45.52 \$45.84
					2016 2015	\$49.42
					2013	\$32.66
					2014	
					2013	\$33.66 \$3.19
					2012	\$3.19 \$3.25
					2011	\$3.23 \$3.13
					2010	\$0.23
					2009	\$0.32
					2007	\$0.28
					2007	\$0.16
					2002	\$0.20
		45-4032-27103	Refund Interest Revenue		2019	(\$6.68)
		40 4002 27 100	Rolana miorost Revenue	F		
					d Total:	\$1,699.95
				Distric	t Total:	\$1,699.95
				Totals by Year:	2019	(\$6.68)
					2018	\$848.44
					2017	\$285.69
					2016	\$203.16
					2015	\$171.84
					2014	\$91.39
					2013	\$82.76
					2012	\$7.50
					2011	\$7.07
					2010	\$6.39
					2009	\$0.45
					2008	\$0.60
					2007	\$0.50
					2007	\$0.27
					2003	\$0.27
					1994	\$0.30 \$0.27
					1334	φυ.27



LANE COUNTY

District	Fund	Account	Description		Year	Period Revenue
MARCO	LA SCHO	OOL DISTRICT 79J				
	45-4079	MARCOLA SCHOOL DISTRICT 79J				
		45-4079-27101	Revenue		2018	\$1,174.59
					2017	\$350.49
					2016	\$231.68
					2015	\$229.59
					2014	\$76.50
					2013	\$61.83
					2012	\$5.30
					2011	\$4.66
					2010	\$3.81
					2009	\$0.24
					2008	\$0.30
					2007	\$0.24
					2005	\$0.12
					2002	\$0.12
					1994	\$0.21
		45-4079-27102	Interest Revenue		2018	\$80.16
					2017	\$66.44
					2016	\$67.53
					2015	\$92.67
					2014	\$42.52
					2013	\$42.41
					2012	\$3.92
					2011	\$3.93
					2010	\$3.66
					2009	\$0.26
					2008	\$0.35
					2007	\$0.31
					2005	\$0.18
					2002	\$0.22
		45-4079-27103	Refund Interest Revenue		2019	(\$9.70)
				Fund	d Total:	\$2,534.54
				Distric	t Total:	\$2,534.54
				Totals by Year:	2019	(\$9.70)
					2018	\$1,254.75
					2017	\$416.93
					2016	\$299.21
					2015	\$322.26
					2014	\$119.02
					2013	\$104.24
					2012	\$9.22
					2011	\$8.59
					2010	\$7.47
					2009	\$0.50
					2009	\$0.65
					2007	\$0.55
					2005	\$0.30
					2002	\$0.34
					1994	\$0.21



LANE COUNTY

District	Fund	Account	Description		Year	Period Revenue
MCKEN	ZIE SCHO	OOL DISTRICT 68				
	45-4068	MCKENZIE SCHOOL DISTRICT 68				
		45-4068-27101	Revenue		2018	\$1,696.70
					2017	\$508.81
					2016	\$482.18
					2015	\$482.12
					2014	\$237.83
					2013	\$196.98
					2012	\$16.96
					2011	\$14.63
					2010	\$11.99
					2009	\$0.77
					2008	\$0.93
					2007 2005	\$0.80 \$0.37
					2003	\$0.38
					1994	\$0.55
		45-4068-27102	Interest Revenue		2018	\$1.53 \$115.81
		43-4000-27 102	interest Nevenue		2017	\$96.43
					2016	\$140.51
					2015	\$194.59
					2014	\$132.32
					2013	\$135.09
					2012	\$12.52
					2011	\$12.41
					2010	\$11.54
					2009	\$0.83
					2008	\$1.12
					2007	\$1.03
					2005	\$0.56
					2002	\$0.72
		45-4068-27103	Refund Interest Revenue		2019	(\$16.50)
				Fund	d Total:	\$4,490.98
				Distric	t Total:	\$4,490.98
				Totals by Year:	2019	(\$16.50)
					2018	\$1,812.51
					2017	\$605.24
					2016	\$622.69
					2015	\$676.71
					2014	\$370.15
					2013	\$332.07
					2012	\$29.48
					2011	\$27.04
					2010	\$23.53
					2009	\$1.60
					2008	\$2.05
					2007	\$1.83
					2007	\$0.93
					2005	\$1.10
					1994	\$0.55



LANE COUNTY

OREGON	7		rom 09-01-2019 10 09-30-2019			
District	Fund	Account	Description		Year	Period Revenue
MONROE	E SCHOO	DL DISTRICT 1J				
	45-4102	MONROE SCHOOL DISTRICT 1J				
		45-4102-27101	Revenue		2018	\$89.17
					2017	\$17.15
					2016	\$11.46
					2015	\$11.31
					2014	\$5.82
					2013	\$4.71
					2012	\$0.38
					2011	\$0.35
					2010	\$0.29
					2009 2008	\$0.02 \$0.02
					2008	\$0.02 \$0.02
					2007	\$0.02
					2002	\$0.02
					1994	\$0.02
		45-4102-27102	Interest Revenue		2018	\$6.10
					2017	\$3.28
					2016	\$3.34
					2015	\$4.56
					2014	\$3.25
					2013	\$3.23
					2012	\$0.28
					2011	\$0.30
					2010	\$0.28
					2009	\$0.02
					2008	\$0.03
					2007	\$0.02
					2005	\$0.02
		45 4400 07400	5 () ()		2002	\$0.02
		45-4102-27103	Refund Interest Revenue		2019	(\$0.55)
				Fund	d Total:	\$164.93
				Distric	t Total:	\$164.93
				Totals by Year:	2019	(\$0.55)
					2018	\$95.27
					2017	\$20.43
					2016	\$14.80
					2015	\$15.87
					2014	\$9.07
					2013	\$7.94
					2012	\$0.66
					2011	\$0.65
					2010	\$0.57
					2009	\$0.04
					2009	\$0.05
					2007	\$0.04
					2007	\$0.04
					2003	\$0.03
					1994	\$0.04
					1994	φυ.υ2



LANE COUNTY

District	Fund	Account	Description		Year	Period Revenue
OAKRID	GE SCH	OOL DISTRICT 76				
	45-4076	OAKRIDGE SCHOOL DISTRICT 76				
		45-4076-27101	Revenue		2018	\$1,440.62
					2017	\$439.62
					2016	\$292.99
					2015	\$287.71
					2014	\$137.88
					2013	\$115.14
					2012	\$10.03
					2011	\$8.27
					2010	\$6.69
					2009	\$0.52
					2008	\$0.65
					2007	\$0.50
					2005	\$0.23
					2002	\$0.24
		45 4070 07400	Internet Devenue		1994	\$0.44
		45-4076-27102	Interest Revenue		2018	\$98.33
					2017	\$83.33
					2016 2015	\$85.38 \$116.11
					2013	\$76.71
					2014	\$78.95
					2013	\$7.39
					2012	\$7.02
					2010	\$6.44
					2009	\$0.56
					2008	\$0.76
					2007	\$0.65
					2005	\$0.34
					2002	\$0.46
		45-4076-27103	Refund Interest Revenue		2019	(\$12.50)
				Fund	d Total:	\$3,291.46
				Distric	t Total:	\$3,291.46
				Totals by Year:	2019	(\$12.50)
					2018	\$1,538.95
					2017	\$522.95
					2016	\$378.37
					2015	\$403.82
					2014	\$214.59
					2013	\$194.09
					2012	\$17.42
					2011	\$15.29
					2010	\$13.13
					2009	\$1.08
					2009	\$1.41
					2007	\$1.15
					2007	\$0.57
					2005	\$0.70
					2002 1994	
					1994	\$0.44



LANE COUNTY

District	Fund	Account	Description		Year	Period Revenue
PLEASA		SCHOOL DISTRICT 1				_
	45-4001					
		45-4001-27101	Revenue		2018	\$4,055.25
					2017	\$1,195.72
					2016	\$780.03
					2015	\$766.76
					2014	\$362.98
					2013	\$293.87
					2012	\$24.84
					2011	\$22.28
					2010	\$19.05
					2009	\$1.31
					2008	\$1.56
					2007	\$1.29
					2005	\$0.65
					2002	\$0.56
					1994	\$0.93
		45-4001-27102	Interest Revenue		2018	\$276.74
					2017	\$226.62
					2016	\$227.30
					2015	\$309.42
					2014	\$201.92
					2013	\$201.49
					2012	\$18.34
					2011	\$18.91
					2010	\$18.31
					2009	\$1.41
					2008	\$1.85
					2007	\$1.68
					2005	\$0.97
			5 () () ()		2002	\$1.08
		45-4001-27103	Refund Interest Revenue		2019	(\$33.93)
				Fund	d Total:	\$8,999.19
				Distric	t Total:	\$8,999.19
				Totals by Year:	2019	(\$33.93)
					2018	\$4,331.99
					2017	\$1,422.34
					2016	\$1,007.33
					2015	\$1,076.18
					2014	\$564.90
					2013	\$495.36
					2012	\$43.18
					2011	\$41.19
					2010	\$37.36
					2010	\$2.72
					2008	\$3.41
					2007	\$2.97
					2005	\$1.62
					2002	\$1.64
					1994	\$0.93



LANE COUNTY

District	Fund	Account	Description		Year	Period Revenue
SIUSLAV	N SCHO	OL DISTRICT 97J				
	45-4097	SIUSLAW SCHOOL DISTRICT 97J				
		45-4097-27101	Revenue		2018	\$9,449.37
					2017	\$2,870.26
					2016	\$1,884.32
					2015	\$1,867.17
					2014	\$924.76
					2013	\$765.19
					2012	\$65.43
					2011	\$59.28
					2010	\$50.99
					2009	\$3.29
					2008	\$3.54
					2007	\$2.88
					2005	\$1.36
					2002	\$1.33
					1994	\$2.43
		45-4097-27102	Interest Revenue		2018	\$644.89
					2017	\$544.03
					2016	\$549.18
					2015	\$753.51
					2014	\$514.47
					2013	\$524.65
					2012	\$48.32
					2011	\$50.30
					2010	\$49.02
					2009	\$3.53
					2008	\$4.16
					2007	\$3.72
					2005	\$2.03
		45 4007 07400	5 () ()		2002	\$2.48
		45-4097-27103	Refund Interest Revenue		2019	(\$81.53)
		45-4097-27203	In Lieu Of		2019	\$1,788.26
				Fund	l Total:	\$23,352.62
				District	Total:	\$23,352.62
				Totals by Year:	2019	\$1,706.73
					2018	\$10,094.26
					2017	\$3,414.29
					2016	\$2,433.50
					2015	\$2,620.68
					2014	\$1,439.23
					2013	\$1,289.84
					2012	\$113.75
					2011	\$109.58
					2010	\$100.01
					2009	\$6.82
					2008	\$7.70
					2007	\$6.60
					2005	\$3.39
					2002	\$3.81
					1994	\$2.43



LANE COUNTY

District	Fund	Account	Description		Year	Period Revenue
SOUTH	LANE SC	HOOL DISTRICT 45J				
	45-4045	SOUTH LANE SCHOOL DISTRICT 45	J			
		45-4045-27101	Revenue		2018	\$9,232.21
					2017	\$2,796.64
					2016	\$1,918.14
					2015	\$1,709.92
					2014	\$838.01
					2013	\$713.41
					2012	\$58.75
					2011	\$53.77
					2010	\$44.74
					2009	\$2.92
					2008	\$3.49
					2007	\$2.91
					2005	\$1.39
					2002	\$1.36
					1994	\$2.13
		45-4045-27102	Interest Revenue		2018	\$630.07
					2017	\$530.05
					2016	\$559.01
					2015	\$690.10
					2014	\$466.19
					2013	\$489.18
					2012	\$43.40
					2011	\$45.63
					2010	\$43.03
					2009	\$3.13
					2008	\$4.15
					2007	\$3.76
					2005	\$2.06
		45 40 45 07400	B (11) . B		2002	\$2.54
		45-4045-27103	Refund Interest Revenue		2019	(\$79.74)
		45-4045-27203	In Lieu Of		2019	\$3,814.54
				Fund	l Total:	\$24,626.89
				District	Total:	\$24,626.89
				Totals by Year:		\$3,734.80
					2018	\$9,862.28
					2017	\$3,326.69
					2016	\$2,477.15
					2015	\$2,400.02
					2014	\$1,304.20
					2013	\$1,202.59
					2012	\$102.15
					2011	\$99.40
					2010	\$87.77
					2009	\$6.05
					2009	\$7.64
					2007	\$6.67
					2005	\$3.45
					2002	\$3.90
					1994	\$2.13



LANE COUNTY

District	Fund	Account	Description		Year	Period Revenue
SPRING		CHOOL DISTRICT 19				
	45-4019	SPRINGFIELD SCHOOL DISTRICT 19				
		45-4019-27101	Revenue		2018	\$30,988.17
					2017	\$9,426.46
					2016	\$6,218.50
					2015	\$6,112.23
					2014	\$2,976.95
					2013	\$2,364.15
					2012	\$204.02
					2011	\$183.34
					2010	\$147.19
					2009	\$9.58
					2008	\$11.57
					2007	\$9.62
					2005	\$4.51
					2002	\$4.35
					1994	\$9.30
		45-4019-27102	Interest Revenue		2018	\$2,114.85
					2017	\$1,786.65
					2016	\$1,812.28
					2015	\$2,466.65
					2014	\$1,656.13
					2013	\$1,621.08
					2012	\$150.68
					2011	\$155.60
					2010	\$141.55
					2009	\$10.28
					2008	\$13.77
					2007	\$12.45
					2005	\$6.70
		45 4040 07400	5 () ()		2002	\$8.10
		45-4019-27103	Refund Interest Revenue		2019	(\$267.50)
		45-4019-27203	In Lieu Of		2019	\$19,135.37
				Fund	l Total:	\$89,494.58
				District	t Total:	\$89,494.58
				Totals by Year:	2019	\$18,867.87
					2018	\$33,103.02
					2017	\$11,213.11
					2016	\$8,030.78
					2015	\$8,578.88
					2014	\$4,633.08
					2013	\$3,985.23
					2012	\$354.70
					2011	\$338.94
					2010	\$288.74
					2009	\$19.86
					2009	\$25.34
					2007	\$22.07
					2005	\$11.21
					2002	\$12.45
					1994	\$9.30



LANE COUNTY

District F	und	Account	Description	Year	Period Revenue
LANE COU	JNTY N	METROPOLITAN WW SER DISTICT			
8	31-8101	LC METROPOLITAN WW SERVICE D	DISTRICT		
		81-8101-27101	Revenue	1994	\$0.89
				Fund Total:	\$0.89
				District Total:	\$0.89
				Totals by Year: 1994	\$0.89



LANE COUNTY

District Fu	ind Account	Description	Year	Period Revenue
PORT OF SI	USLAW			
75	-0000 PORT OF SIUSLAW			
	75-0000-27101	Revenue	2018	\$298.89
			2017	\$90.28
			2016	\$59.94
			2015	\$59.88
			2014	\$29.53
			2013	\$24.68
			2012	\$2.10
			2011	\$1.86
			2010	\$1.54
			2009	\$0.10
			2008	\$0.12
			2007	\$0.09
			2005	\$0.05
			2002	\$0.04
			1994	\$0.06
	75-0000-27102	Interest Revenue	2018	\$13.05
			2017	\$10.98
			2016	\$13.29
			2015	\$17.85
			2014	\$13.17
			2013	\$13.26
			2012	\$0.99
			2011	\$1.02
			2010	\$0.94 \$0.07
			2009 2008	\$0.07 \$0.09
			2008	\$0.09
			2007	\$0.04
			2003	\$0.04 \$0.06
	75-0000-27103	Refund Interest Revenue	2019	(\$2.59)
	75-0000-27103	In Lieu Of	2019	\$47.56
			Fund Total:	\$699.02
			District Total:	\$699.02
			Totals by Year: 2019	\$44.97
			2018	\$311.94
			2017	\$101.26
			2016	\$73.23
			2015	\$77.73
			2014	\$42.70
			2013	\$37.94
			2012	\$3.09
			2011	\$2.88
			2010	\$2.48
			2009	\$0.17
			2009	\$0.17
			2008	\$0.21
			2005	\$0.09
			2002	\$0.10
			1994	\$0.06



LANE COUNTY

District	Fund	Account	Description		Year	Period Revenue
WESTER		AMBULANCE DISTRICT				
	65-0000					
		65-0000-27101	Revenue		2018	\$1,440.81
					2017	\$434.28
					2016	\$286.89
					2015	\$287.14
					2014	\$142.16
					2013	\$118.81
					2012	\$10.12
					2011	\$6.64
					2010	\$5.46
					2009	\$0.35
					2008	\$0.42
					2007	\$0.25
					2005	\$0.12
					2002	\$0.08
					1994	\$0.12
		65-0000-27102	Interest Revenue		2018	\$62.91
					2017	\$52.67
					2016	\$63.65
					2015	\$85.45
					2014	\$63.30
					2013	\$63.85
					2012	\$4.77
					2011	\$3.62
					2010	\$3.36
					2009	\$0.24
					2008	\$0.28
					2007	\$0.21
					2005	\$0.11
		CE 0000 07400	Defined Interest Devices		2002	\$0.10
		65-0000-27103	Refund Interest Revenue		2019	(\$12.40)
		65-0000-27203	In Lieu Of	_	2019	\$255.12
					d Total:	\$3,380.89
				Distric	t Total:	\$3,380.89
				Totals by Year:		\$242.72
					2018	\$1,503.72
					2017	\$486.95
					2016	\$350.54
					2015	\$372.59
					2014	\$205.46
					2013	\$182.66
					2012	\$14.89
					2011	\$10.26
					2010	\$8.82
					2009	\$0.59
					2009	\$0.70
					2008	\$0.76
					2005	\$0.23
					2002	\$0.18
					1994	\$0.12



LANE COUNTY

OREGON						
District	Fund	Account	Description		Year	Period Revenue
DEARBO	ORN ISLA	AND WATER CONTROL DISTR	RICT			
	68-9010	DEARBORN ISLAND WAT	ER CONTROL DISTRICT			
		68-9010-27101	Revenue		2018	\$4.71
					2017	\$1.48
					2016	\$1.50
					2015	\$1.56
					2014	\$0.80
					2013	\$0.68
					2012	\$0.07
					2011	\$0.07
		68-9010-27102	Interest Revenue		2018	\$0.19
					2017	\$0.19
					2016	\$0.30
					2015	\$0.46
					2014	\$0.34
					2013	\$0.35
					2012	\$0.04
					2011	\$0.04
		68-9010-27103	Refund Interest Revenue		2019	(\$0.05)
				Fund	d Total:	\$12.73
				Distric	t Total:	\$12.73
				Totals by Year:	2019	(\$0.05)
					2018	\$4.90
					2017	\$1.67
					2016	\$1.80
					2015	\$2.02
					2014	\$1.14
					2013	\$1.03
					2012	\$0.11
					2011	\$0.11
					-011	ψ0.11



LANE COUNTY

OREGON	-					
District	Fund	Account	Description		Year	Period Revenue
DEXTER	SANITA	RY DISTRICT				
	74-0000	DEXTER SANITARY DISTRICT				
		74-0000-27101	Revenue		2018	\$10.83
					2015	\$1.87
					2014	\$1.76
					2013	\$1.03
					2012	\$0.07
					2011	\$0.06
					2010	\$0.05
					2007	\$0.01
		74-0000-27102	Interest Revenue		2018	\$0.46
					2015	\$0.55
					2014	\$0.80
					2013	\$0.59
					2012	\$0.03
					2011	\$0.04
					2010	\$0.03
		74-0000-27103	Refund Interest Revenue		2019	(\$0.03)
				Fund	d Total:	\$18.15
				Distric	t Total:	\$18.15
				Totals by Year:	2019	(\$0.03)
					2018	\$11.29
					2015	\$2.42
					2014	\$2.56
					2013	\$1.62
					2012	\$0.10
					2011	\$0.10
					2010	\$0.08
					2007	\$0.01



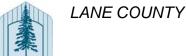
LANE COUNTY

Fund Revenue Distribution For Period From 09-01-2019 To 09-30-2019

OREGON	7	110	MIT 03 01 2013 10 03 30 2013		
District	Fund	Account	Description	Yea	r Period Revenue
FERTILE	DISTRI	CT IMPROVEMENT			
	68-6830	FERTILE DISTRICT IMPROVEMENT			
		68-6830-27101	Revenue	201	8 \$1.50
				201	7 \$0.48
				201	6 \$0.32
				201	5 \$0.33
				201	
				201	
				201	
				201	
				201	
		68-6830-27102	Interest Revenue	201	
				201	· ·
				201	
				201	
				201	·
				201	· ·
				201	· ·
		68-6830-27103	Refund Interest Revenue	201	9 (\$0.02)
				Fund Tota	al: \$3.24
				District Tota	al: \$3.24
			Totals by	Year: 201	9 (\$0.02)
				201	8 \$1.54
				201	7 \$0.51
				201	6 \$0.35
				201	5 \$0.39
				201	
				201	
				201	
				201	
				201	. φο.στ

\$0.02

2010



Fund Revenue Distribution For Period

From 09-01-2019 To 09-30-2019 District Fund Year **Period Revenue** Account Description M S PARK COMMUNITY RELATIONS PROGRAM 57-0000 M S PARK COMMUNITY RELATIONS FEE 57-0000-27101 Revenue 2018 \$44.38 2017 \$13.29 2016 \$8.94 2015 \$10.70 2014 \$5.45 2013 \$4.72 2012 \$0.42 2011 \$0.38 2010 \$0.32 2009 \$0.02 2008 \$0.02 2007 \$0.02 2005 \$0.02 2002 \$0.02 1994 \$0.01 57-0000-27102 Interest Revenue 2018 \$1.95 2017 \$1.61 2016 \$2.01 2015 \$3.18 2014 \$2.43 2013 \$2.53 2012 \$0.20 2011 \$0.20 2010 \$0.19 2009 \$0.01 2008 \$0.02 2007 \$0.02 2005 \$0.02 2002 \$0.02 57-0000-27103 Refund Interest Revenue 2019 (\$0.40)**Fund Total:** \$102.70 **District Total:** \$102.70 Totals by Year: 2019 (\$0.40)2018 \$46.33 2017 \$14.90 2016 \$10.95 2015 \$13.88 2014 \$7.88 2013 \$7.25 2012 \$0.62 2011 \$0.58 2010 \$0.51 2009 \$0.03 2008 \$0.04

2007

2005

2002

1994

\$0.04

\$0.04

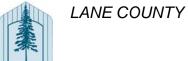
\$0.04

\$0.01



LANE COUNTY

District	Fund	Account	Description	Year	Period Revenue
NOTI LIC	SHTING				
	64-0000	NOTI LIGHTING			
		64-0000-27101	Revenue	2018	\$0.34
				2016	\$0.18
				2015	\$0.17
				2014	\$0.07
				2013	\$0.06
		64-0000-27102	Interest Revenue	2015	\$0.02
				2014	\$0.02
				2013	\$0.04
				Fund Total:	\$0.90
				District Total:	\$0.90
			Totals by	Year: 2018	\$0.34
				2016	\$0.18
				2015	\$0.19
				2014	\$0.09
				2013	\$0.10



District	Fund	Account	Description	Y	'ear	Period Revenue
COBUR	G URBAN	N RENEWAL DISTRICT				
	50-5006	COBURG URBAN F	RENEWAL AGENCY			
		50-5006-27101	Revenue	2	018	\$370.53
					017	\$109.03
					016	\$70.54
					015	\$51.79
					014	\$32.21
					013	\$19.03
					012	\$2.53
					011	\$2.36
					010	\$1.97
					009	\$0.14
					800	\$0.18
					007	\$0.15
					005	\$0.07
		50-5006-27102	Interest Revenue		018	\$16.21
					017	\$13.22
					016	\$15.65
					015	\$15.39
					014	\$14.34
					013	\$10.24
					012	\$1.19
					011	\$1.26
					010	\$1.20
					009	\$0.10
					800	\$0.14
					007	\$0.13
					005	\$0.07
		50-5006-27103	Refund Interest Revenue	2	019	(\$3.09)
				Fund T	otal:	\$746.58
				District T	otal:	\$746.58
				Totals by Year: 2	019	(\$3.09)
					018	\$386.74
					017	\$122.25
					016	\$86.19
					015	\$67.18
					014	\$46.55
					013	\$29.27
					012	\$3.72
					012	\$3.62
					010	\$3.02 \$3.17
					009	\$0.24
					800	\$0.32
					007	\$0.28
				2	005	\$0.14

LAI

Run: 10/1/2019 12:54:09 PM

LANE COUNTY

Fund Revenue Distribution For Period

From 09-01-2019 To 09-30-2019

District Fund	Account	Description	Year	Period Revenue
COTTAGE GRO	VE URBAN RENEWAL			_
50-501	1 COTTAGE GROVE URBAN RENEWA	L		
	50-5011-27101	Revenue	2002	\$0.12
	50-5011-27102	Interest Revenue	2002	\$0.16
			Fund Total:	\$0.28
			District Total:	\$0.28
			Totals by Year: 2002	\$0.28



LANE COUNTY

District	Fund	Account	Description	Year	Period Revenue
EUGENE		I RENEWAL DOWNTOWN			
	50-5031				
		50-5031-27101	Revenue	2018	\$2,381.22
				2017	\$647.07
				2016	\$439.43
				2015	\$429.17
				2014	\$206.70
				2013	\$170.30
				2012	\$14.45
				2011	\$13.69
				2010	\$11.03
				2009	\$0.70
				2008	\$0.90
				2007	\$0.82
				2005	\$0.40
				2002	\$0.58
		50 5004 07400	Interest Davisors	1994	\$0.88
		50-5031-27102	Interest Revenue	2018	\$103.98 \$78.44
				2017	\$78.44 \$07.47
				2016 2015	\$97.47 \$127.75
				2013	\$92.09
				2013	\$92.09 \$91.51
				2013	\$6.83
				2012	\$0.63 \$7.43
				2010	\$6.79
				2009	\$0.79
				2009	\$0.48 \$0.71
				2007	\$0.67
				2005	\$0.38
				2002	\$0.70
		50-5031-27103	Refund Interest Revenue	2019	(\$18.93)
		50-5031-27203	In Lieu Of	2019	\$651.43
		00 0001 27200	in Lieu Oi	Fund Total:	\$5,565.07
				District Total:	\$5,565.07
				Totals by Year: 2019	\$632.50
				2018	\$2,485.20
				2017	\$725.51
				2016	\$536.90
				2015	\$556.92
				2014	\$298.79
				2013	\$261.81
				2012	\$21.28
				2011	\$21.12
				2010	\$17.82
				2009	\$1.18
				2008	\$1.61
				2007	\$1.49
				2005	\$0.78
				2002	\$1.28
				1994	\$0.88
				1994	Φ0.08



LANE COUNTY

District	Fund	Account	Description	Year	Period Revenue
EUGENE		RENEWAL RIVERFRONT			
	50-5033				_
		50-5033-27101	Revenue	2018	\$2,208.80
				2017	\$662.02
				2016	\$409.77
				2015	\$322.99
				2014	\$136.06
				2013	\$112.29
				2012	\$7.47
				2011 2010	\$6.31 \$4.86
				2009	\$0.30
				2009	\$0.33
				2008	\$0.33 \$0.27
				2007	\$0.27 \$0.12
				2002	\$0.12
				1994	\$0.23
		50-5033-27102	Interest Revenue	2018	\$96.44
		30 3033 27 102	interest revende	2017	\$80.27
				2016	\$90.93
				2015	\$96.13
				2014	\$60.60
				2013	\$60.37
				2012	\$3.54
				2011	\$3.44
				2010	\$3.00
				2009	\$0.21
				2008	\$0.25
				2007	\$0.22
				2005	\$0.12
				2002	\$0.14
		50-5033-27103	Refund Interest Revenue	2019	(\$17.99)
		50-5033-27203	In Lieu Of	2019	\$609.64
				Fund Total:	\$4,959.25
				District Total:	\$4,959.25
				Totals by Year: 2019	\$591.65
				2018	\$2,305.24
				2017	\$742.29
				2016	\$500.70
				2015	\$419.12
				2014	\$196.66
				2013	\$172.66
				2012	\$11.01
				2011	\$9.75
				2010	\$7.86
					\$0.51
				2009	
				2008	\$0.58
				2007	\$0.49
				2005	\$0.24
				2002	\$0.26
				1994	\$0.23

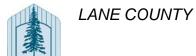


LANE COUNTY

District	Fund Account	Description	Year	Period Revenue
	FIELD ECONOMIC DEVELOPMENT AG			
	50-5056 SPRINGFIELD DOWNTOW	N URBAN RENEWAL		
	50-5056-27101	Revenue	2018	\$718.96
			2017	\$154.81
			2016	\$78.60
			2015	\$71.86
			2014	\$43.53
			2013	\$24.47
			2012	\$1.19
			2011	\$1.25
			2010	\$1.07
			2009	\$0.09
			2008	\$0.07
	50-5056-27102	Interest Revenue	2018	\$31.39
			2017	\$18.78
			2016	\$17.45
			2015	\$21.40
			2014	\$19.36
			2013	\$13.14
			2012	\$0.56
			2011	\$0.69
			2010	\$0.66
			2009	\$0.06
			2008	\$0.03
	50-5056-27103	Refund Interest Revenue	2019	(\$4.48)
	50-5056-27203	In Lieu Of	2019	\$549.02
	50-5057 GLENWOOD URBAN RENE	EM/AI	Fund Total:	\$1,763.96
	50-5057 GLENWOOD ORBAN RENE	Revenue	2018	\$963.48
	30-3037-27101	Nevende	2017	\$264.49
			2016	\$182.56
			2015	\$177.95
			2014	\$86.85
			2013	\$65.45
			2012	\$5.60
			2011	\$2.05
			2010	\$1.63
			2009	\$0.12
			2008	\$0.18
			2008 2007	\$0.18 \$0.15
			2007	\$0.15
	50-5057-27102	Interest Revenue	2007 2005	\$0.15 \$0.02
	50-5057-27102	Interest Revenue	2007 2005 2018	\$0.15 \$0.02 \$42.05
	50-5057-27102	Interest Revenue	2007 2005 2018 2017	\$0.15 \$0.02 \$42.05 \$32.07
	50-5057-27102	Interest Revenue	2007 2005 2018 2017 2016	\$0.15 \$0.02 \$42.05 \$32.07 \$40.51
	50-5057-27102	Interest Revenue	2007 2005 2018 2017 2016 2015	\$0.15 \$0.02 \$42.05 \$32.07 \$40.51 \$52.98
	50-5057-27102	Interest Revenue	2007 2005 2018 2017 2016 2015 2014	\$0.15 \$0.02 \$42.05 \$32.07 \$40.51 \$52.98 \$38.67
	50-5057-27102	Interest Revenue	2007 2005 2018 2017 2016 2015 2014 2013	\$0.15 \$0.02 \$42.05 \$32.07 \$40.51 \$52.98 \$38.67 \$35.18
	50-5057-27102	Interest Revenue	2007 2005 2018 2017 2016 2015 2014 2013 2012	\$0.15 \$0.02 \$42.05 \$32.07 \$40.51 \$52.98 \$38.67 \$35.18
	50-5057-27102	Interest Revenue	2007 2005 2018 2017 2016 2015 2014 2013 2012 2011	\$0.15 \$0.02 \$42.05 \$32.07 \$40.51 \$52.98 \$38.67 \$35.18 \$2.65 \$1.12
	50-5057-27102	Interest Revenue	2007 2005 2018 2017 2016 2015 2014 2013 2012 2011	\$0.15 \$0.02 \$42.05 \$32.07 \$40.51 \$52.98 \$38.67 \$35.18 \$2.65 \$1.12
	50-5057-27102	Interest Revenue	2007 2005 2018 2017 2016 2015 2014 2013 2012 2011	\$0.15 \$0.02 \$42.05 \$32.07 \$40.51 \$52.98 \$38.67 \$35.18 \$2.65 \$1.12



District	Fund	Account	Description		Year	Period Revenue
		50-5057-27102	Interest Revenue		2005	\$0.02
		50-5057-27103	Refund Interest Revenue		2019	(\$7.76)
		50-5057-27203	In Lieu Of		2019	\$5,264.31
				Fund	l Total:	\$7,253.67
				District	Total:	\$9,017.63
				Totals by Year:	2019	\$5,801.09
					2018	\$1,755.88
					2017	\$470.15
					2016	\$319.12
					2015	\$324.19
					2014	\$188.41
					2013	\$138.24
					2012	\$10.00
					2011	\$5.11
					2010	\$4.36
					2009	\$0.35
					2008	\$0.41
					2007	\$0.28
					2005	\$0.04



District F	Fund	Account	Description		Year	Period Revenue
URBAN RE	ENEWA	L AGENCY OF CITY OF FLORENCE				
5	50-5043	FLORENCE URBAN RENEWAL				
		50-5043-27101	Revenue		2018	\$485.62
					2017	\$130.02
					2016	\$73.52
					2015	\$68.68
					2014	\$33.49
					2013	\$26.29
					2012	\$1.96
					2011	\$2.06
					2010	\$1.58
					2009	\$0.10
					2008	\$0.10
					2007	\$0.04
		50-5043-27102	Interest Revenue		2018	\$21.20
					2017	\$15.77
					2016	\$16.33
					2015	\$20.45
					2014	\$14.91
					2013	\$14.16
					2012	\$0.93
					2011	\$1.12
					2010	\$0.97
					2009	\$0.07
					2008	\$0.05
					2007	\$0.03
		50-5043-27103	Refund Interest Revenue		2019	(\$3.61)
		50-5043-27203	In Lieu Of		2019	\$183.66
				Fund	d Total:	\$1,109.50
				Distric	t Total:	\$1,109.50
				Totals by Year:	2019	\$180.05
					2018	\$506.82
					2017	\$145.79
					2016	\$89.85
					2015	\$89.13
					2014	\$48.40
					2013	\$40.45
					2012	\$2.89
					2011	\$3.18
					2010	\$2.55
					2009	\$0.17
					2008	\$0.15
					2007	\$0.07
					2007	φυ.υ/



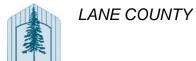
LANE COUNTY

District	Fund	Account	Description		Year	Period Revenue
VENETA		RENEWAL AGENCY				
	50-5061					
		50-5061-27101	Revenue		2018	\$678.81
					2017	\$199.40
					2016	\$134.35
					2015	\$142.65
					2014	\$75.77
					2013	\$59.68
					2012	\$5.13
					2011	\$4.68
					2010	\$3.80
					2009	\$0.26
					2008	\$0.30
					2007	\$0.23
					2005	\$0.11
					2002	\$0.10
		50 5004 07400	1.4		1994	\$0.02
		50-5061-27102	Interest Revenue		2018	\$29.64
					2017	\$24.16
					2016	\$29.80
					2015	\$42.46
					2014	\$33.73
					2013	\$32.06 \$2.43
					2012 2011	\$2.43 \$2.54
					2011	\$2.54 \$2.34
					2009	\$0.18
					2009	\$0.18
					2007	\$0.23 \$0.19
					2007	\$0.19
					2002	\$0.11
		50-5061-27103	Refund Interest Revenue		2019	(\$5.83)
		50-5061-27203	In Lieu Of		2019	\$1,271.49
		30 3001 27203	III Elea Oi	Funa		
					l Total:	\$2,770.94
				District		\$2,770.94
				Totals by Year:	2019	\$1,265.66
					2018	\$708.45
					2017	\$223.56
					2016	\$164.15
					2015	\$185.11
					2014	\$109.50
					2013	\$91.74
					2012	\$7.56
					2011	\$7.22
					2010	\$6.14
					2009	\$0.44
					2008	\$0.53
					2007	\$0.42
					2005	\$0.22
					2003	\$0.22
					1994	\$0.02



LANE COUNTY

District	Fund	Account	Description		Year	Period Revenue
CRESW	ELL WAT	TER CONTROL DISTRICT				
	67-6707	CRESWELL WATER CON	TROL DISTRICT			
		67-6707-27101	Revenue		2018	\$0.85
					2017	\$0.26
					2016	\$0.18
					2015	\$0.18
					2014	\$0.09
					2013	\$0.06
					2010	\$0.01
		67-6707-27102	Interest Revenue		2016	\$0.01
					2015	\$0.02
					2014	\$0.02
					2013	\$0.04
				Fund	d Total:	\$1.72
				Distric	t Total:	\$1.72
				Totals by Year:	2018	\$0.85
					2017	\$0.26
					2016	\$0.19
					2015	\$0.20
					2014	\$0.11
					2013	\$0.10
					2010	\$0.01



District	Fund	Account	Description		Year	Period Revenue
JUNCTIO	ON CITY	WATER CONTROL-SPECIAL				_
	68-6836	JUNCTION CITY WATER CONTROL	- SPECIAL DISTRICT			
		68-6836-27101	Revenue		2018	\$35.79
					2017	\$10.68
					2016	\$7.09
					2015	\$7.32
					2014	\$2.96
					2013	\$1.93
					2012	\$0.13
					2011	\$0.11
					2010	\$0.12
					2009	\$0.01
					2008	\$0.01
					2007	\$0.01
		68-6836-27102	Interest Revenue		2018	\$1.56
					2017	\$1.29
					2016	\$1.59
					2015	\$2.16
					2014	\$1.33
					2013	\$1.02
					2012	\$0.06
					2011	\$0.06
					2010	\$0.08
					2009	\$0.01
					2008	\$0.01
					2007	\$0.01
					2002	\$0.02
		68-6836-27103	Refund Interest Revenue		2019	(\$0.30)
				Fund	Total:	\$75.06
				District	Total:	\$75.06
				Totals by Year:	2019	(\$0.30)
					2018	\$37.35
					2017	\$11.97
					2016	\$8.68
					2015	\$9.48
					2014	\$4.29
					2013	\$2.95
					2012	\$0.19
					2011	\$0.17
					2010	\$0.20
					2009	\$0.02
					2009	\$0.02
					2007	\$0.02
					2002	\$0.02



LANE COUNTY

OREGON	7		011 03 01 2013 10 03 30 2013			
District	Fund	Account	Description		Year	Period Revenue
RIVER R	OAD WA	TER CONTROL SUBDISTRICT 1				
	68-6845	RIVER ROAD WATER CONTROL SUI	BDISTRICT 1			
		68-6845-27101	Revenue		2018	\$12.42
					2017	\$3.86
					2016	\$2.52
					2015	\$2.52
					2014	\$1.19
					2013	\$0.97
					2012	\$0.08
					2011	\$0.07
					2010	\$0.06
		68-6845-27102	Interest Revenue		2018	\$0.53
					2017	\$0.47
					2016	\$0.55
					2015	\$0.74
					2014	\$0.53
					2013	\$0.54
					2012	\$0.04
					2011	\$0.04
					2010	\$0.04
		68-6845-27103	Refund Interest Revenue		2019	(\$0.11)
				Fund	d Total:	\$27.06
				Distric	t Total:	\$27.06
				Totals by Year:	2019	(\$0.11)
					2018	\$12.95
					2017	\$4.33
					2016	\$3.07
					2015	\$3.26
					2014	\$1.72
					2013	\$1.51
					2012	\$0.12
					2011	\$0.11
					2010	\$0.10
					2010	φυ. 10



LANE COUNTY

District	Fund	Account	Description	Year	Period Revenue
BLUE RI	VER WA	TER DISTRICT			
	67-6705	BLUE RIVER WATER DISTRICT			
		67-6705-27101	Revenue	2018	\$21.42
				2017	\$5.99
				2016	\$3.97
				2015	\$3.96
				2014	\$1.93
				2013	\$1.58
				2012	\$0.13
				2011	\$0.11
				2010	\$0.10
				2009	\$0.01
				2008	\$0.01
		07 0705 07400		2007	\$0.01
		67-6705-27102	Interest Revenue	2018	\$0.94
				2017	\$0.73
				2016	\$0.89
				2015 2014	\$1.19
				2014	\$0.87 \$0.84
				2013	\$0.04 \$0.06
				2012	\$0.06
				2010	\$0.06
				2007	\$0.00
		67-6705-27103	Refund Interest Revenue	2019	(\$0.18)
				Fund Total:	\$44.69
				District Total:	\$44.69
				Totals by Year: 2019	(\$0.18)
				2018	\$22.36
				2017	\$6.72
				2016	\$4.86
				2015	\$5.15
				2014	\$2.80
				2013	\$2.42
				2012	\$0.19
				2011	\$0.17
				2010	\$0.16
				2009	\$0.01
				2008	\$0.01
				2007	\$0.02




LANE COUNTY

District	Fund	Account	Description		Year	Period Revenue
GLENW	OOD WA	TER DISTRICT				
	67-6710					
		67-6710-27101	Revenue		2018	\$171.84
					2017	\$53.65
					2016	\$36.79
					2015	\$38.13
					2014	\$19.40
					2013	\$16.63
					2012	\$1.43
					2011	\$1.31
					2010	\$1.09
					2009	\$0.07
					2008	\$0.10
					2007	\$0.08
					2005	\$0.04
					2002	\$0.02
					1994	\$0.08
		67-6710-27102	Interest Revenue		2018	\$7.51
					2017	\$6.50
					2016	\$8.15
					2015	\$11.35
					2014	\$8.61
					2013	\$8.95
					2012	\$0.69
					2011	\$0.72
					2010	\$0.68
					2009	\$0.05
					2008	\$0.06
					2007	\$0.07
					2005	\$0.04
		67 6740 27402	Refund Interest Revenue		2002	\$0.02
		67-6710-27103	Refund interest Revenue		2019	(\$1.55)
					d Total:	\$392.51
				Distric	t Total:	\$392.51
				Totals by Year:	2019	(\$1.55)
					2018	\$179.35
					2017	\$60.15
					2016	\$44.94
					2015	\$49.48
					2014	\$28.01
					2013	\$25.58
					2012	\$2.12
					2011	\$2.03
					2010	\$1.77
					2009	\$0.12
					2008	\$0.16
					2007	\$0.15
					2007	\$0.08
					2002	\$0.04
					1994	\$0.08



LANE COUNTY

District	Fund	Account	Description		Year	Period Revenue
HECETA	WATER	PUD				
	67-6715	HECETA WATER PUD				
		67-6715-27101	Revenue		2015	\$18.49
					2014	\$9.09
					2013	\$7.84
					2012	\$0.74
					2011	\$0.67
					2010	\$0.54
					2009	\$0.04
					2008	\$0.04
					2007	\$0.04
					2005	\$0.02
					2002	\$0.02
					1994	\$0.04
		67-6715-27102	Interest Revenue		2015	\$5.53
					2014	\$4.04
					2013	\$4.21
					2012	\$0.34
					2011	\$0.35
					2010	\$0.33
					2009	\$0.03
					2008	\$0.03
					2007	\$0.03
					2005	\$0.02
		07.0745.07400	D ()		2002	\$0.02
		67-6715-27103	Refund Interest Revenue		2019	(\$0.08)
				Fund	d Total:	\$52.42
				Distric	t Total:	\$52.42
				Totals by Year:	2019	(\$0.08)
					2015	\$24.02
					2014	\$13.13
					2013	\$12.05
					2012	\$1.08
					2011	\$1.02
					2010	\$0.87
					2009	\$0.07
					2008	\$0.07
					2007	\$0.07
					2005	\$0.04
					2002	\$0.04
					1994	\$0.04



Fund Revenue Distribution For Period

From 09-01-2019 To 09-30-2019

District	Fund	Account	Description		Year	Period Revenue
JUNCTIO		WATER CONTROL DISTRICT				
	68-6835					
		68-6835-27101	Revenue		2018	\$257.95
					2017	\$77.20
					2016	\$48.25
					2015	\$47.90
					2014	\$21.94
					2013	\$17.61
					2012	\$1.46
					2011	\$1.42
					2010	\$1.19
					2009	\$0.08
					2008	\$0.10
					2007	\$0.08
					2005	\$0.04
					2002	\$0.04
					1994	\$0.07
		68-6835-27102	Interest Revenue		2018	\$11.26
					2017	\$9.39
					2016	\$10.67
					2015	\$14.24
					2014	\$9.77
					2013	\$9.46
					2012	\$0.70
					2011	\$0.78
					2010	\$0.74
					2009	\$0.05 \$0.06
					2008 2007	\$0.06 \$0.06
					2007	\$0.06 \$0.04
					2003	\$0.04 \$0.06
		68-6835-27103	Refund Interest Revenue		2002	
		00-0033-27 103	Refund interest Revenue	_	_	(\$2.16)
					d Total:	\$540.45
				Distric	t Total:	\$540.45
				Totals by Year:	2019	(\$2.16)
					2018	\$269.21
					2017	\$86.59
					2016	\$58.92
					2015	\$62.14
					2014	\$31.71
					2013	\$27.07
					2012	\$2.16
					2011	\$2.20
					2010	\$1.93
					2009	\$0.13
					2009	\$0.16
					2007	\$0.14
					2005	\$0.08
					2002	\$0.10
					1994	\$0.07



LANE COUNTY

OREGON	-		1 1011 03 01 2013 10 03 30 2013			
District	Fund	Account	Description		Year	Period Revenue
MARCOL	A WATE	R DISTRICT				
	67-6725	MARCOLA WATER DISTRICT				
		67-6725-27101	Revenue		2018	\$11.24
					2017	\$3.30
					2016	\$2.14
					2015	\$2.10
					2014	\$1.03
					2013	\$0.84
					2012	\$0.07
					2011	\$0.06
					2010	\$0.05
		67-6725-27102	Interest Revenue		2018	\$0.47
					2017	\$0.41
					2016	\$0.46
					2015	\$0.61
					2014	\$0.44
					2013	\$0.44
					2012	\$0.03
					2011	\$0.04
					2010	\$0.03
		67-6725-27103	Refund Interest Revenue		2019	(\$0.10)
				Fund	d Total:	\$23.66
				Distric	t Total:	\$23.66
				Totals by Year:	2019	(\$0.10)
					2018	\$11.71
					2017	\$3.71
					2016	\$2.60
					2015	\$2.71
					2014	\$1.47
					2013	\$1.28
					2012	\$0.10
					2011	\$0.10
					2010	\$0.08
					_010	ψ0.00



LANE COUNTY

OREGON	7		110111 03-01-2013 10 03 30 2013			
District	Fund	Account	Description		Year	Period Revenue
MCKENZ	ZIE PALIS	SADES WATER SUPPLY CORP				
	67-6727	MCKENZIE PALISADES WATER	SUPPLY CORP			
		67-6727-27101	Revenue		2018	\$5.95
					2017	\$1.82
					2016	\$1.19
					2015	\$1.21
					2014	\$0.41
					2013	\$0.32
					2012	\$0.02
					2011	\$0.02
					2010	\$0.02
		67-6727-27102	Interest Revenue		2018	\$0.27
					2017	\$0.25
					2016	\$0.24
					2015	\$0.35
					2014	\$0.16
					2013	\$0.14
					2012	\$0.01
					2011	\$0.01
					2010	\$0.01
		67-6727-27103	Refund Interest Revenue		2019	(\$0.05)
				Fund	d Total:	\$12.35
				Distric	t Total:	\$12.35
				Totals by Year:	2019	(\$0.05)
					2018	\$6.22
					2017	\$2.07
					2016	\$1.43
					2015	\$1.56
					2014	\$0.57
					2013	\$0.46
					2012	\$0.03
					2011	\$0.03
					2010	\$0.03
					2010	φ0.03



LANE COUNTY

District	Fund	Account	Description		Year	Period Revenue
RAINBO	W WATE	R & FIRE DISTRICT				
	67-6735	RAINBOW WATER & FIRE DISTRICT				
		67-6735-27101	Revenue		2018	\$1,372.82
					2017	\$422.98
					2016	\$284.03
					2015	\$288.10
					2014	\$134.42
					2013	\$113.55
					2012	\$9.72
					2011	\$8.66
					2010	\$6.70
					2009	\$0.43
					2008	\$0.53
					2007	\$0.45
					2005	\$0.19
					2002	\$0.18
					1994	\$0.23
		67-6735-27102	Interest Revenue		2018	\$59.95
					2017	\$51.27
					2016	\$62.99
					2015	\$85.74
					2014	\$59.88
					2013	\$61.02
					2012	\$4.60
					2011	\$4.70
					2010	\$4.12
					2009	\$0.30
					2008	\$0.41
					2007	\$0.38
					2005	\$0.18
					2002	\$0.22
		67-6735-27103	Refund Interest Revenue		2019	(\$12.03)
		67-6735-27203	In Lieu Of		2019	\$161.72
				Fund	d Total:	\$3,188.44
				Distric	t Total:	\$3,188.44
				Totals by Year:		\$149.69
					2018	\$1,432.77
					2017	\$474.25
					2016	\$347.02
					2015	\$373.84
					2014	\$194.30
					2013	\$174.57
					2012	\$14.32
					2011	\$13.36
					2010	\$10.82
					2009	\$0.73
					2009	\$0.73
					2007	\$0.83
					2005	\$0.37
					2002	\$0.40
					1994	\$0.23



LANE COUNTY

District F	Fund	Account	Description		Year	Period Revenue
RIVER RO	AD WA	TER DISTRICT				
6	67-6740	RIVER ROAD WATER DISTRICT				
		67-6740-27101	Revenue		2018	\$944.07
					2017	\$283.62
					2016	\$188.79
					2015	\$189.02
					2014	\$93.26
					2013	\$77.95
					2012	\$6.58
					2011	\$5.79
					2010	\$4.70
					2009	\$0.30
					2008	\$0.37
					2007	\$0.31
					2005	\$0.16
					2002	\$0.16
					1994	\$0.29
		67-6740-27102	Interest Revenue		2018	\$41.23
					2017	\$34.39
					2016	\$41.88
					2015	\$56.28
					2014	\$41.51
					2013	\$41.91
					2012	\$3.12
					2011	\$3.16
					2010	\$2.90
					2009	\$0.21
					2008	\$0.29
					2007	\$0.26
					2005	\$0.14
					2002	\$0.20
		67-6740-27103	Refund Interest Revenue		2019	(\$8.11)
		67-6740-27203	In Lieu Of		2019	\$159.07
				Fund	d Total:	\$2,213.81
				District	t Total:	\$2,213.81
				Totals by Year:	2019	\$150.96
					2018	\$985.30
					2017	\$318.01
					2016	\$230.67
					2015	\$245.30
					2014	\$134.77
					2013	\$119.86
					2012	\$9.70
					2012	\$8.95
					2010	\$7.60 \$0.51
					2009	\$0.51
					2008	\$0.66
					2007	\$0.57
					2005	\$0.30
					2002	\$0.36
					1994	\$0.29



OREGON	110111 03 01 2013 10 03 30 2013								
District	Fund	Account	Description		Year	Period Revenue			
SHANGE	RI LA WA	TER DISTRICT				_			
	67-6900	SHANGRI LA WATER DISTRICT							
		67-6900-27101	Revenue		2018	\$50.53			
					2017	\$15.33			
					2016	\$10.21			
					2015	\$10.24			
					2014	\$5.06			
					2013	\$4.17			
					2012	\$0.34			
					2011	\$0.31			
					2010	\$0.26			
		67-6900-27102	Interest Revenue		2018	\$2.20			
					2017	\$1.88			
					2016	\$2.28			
					2015	\$3.08			
					2014	\$2.24			
					2013	\$2.23			
					2012	\$0.16			
					2011	\$0.18			
					2010	\$0.15			
		67-6900-27103	Refund Interest Revenue		2019	(\$0.43)			
				Fund Total:		\$110.42			
				Distric	t Total:	\$110.42			
				Totals by Year:	2019	(\$0.43)			
				-	2018	\$52.73			
					2017	\$17.21			
					2016	\$12.49			
					2015	\$13.32			
					2014	\$7.30			
					2013	\$6.40			
					2012	\$0.50			
					2011	\$0.49			
					2010	\$0.41			
					2010	Ψ0.41			



Fund Revenue Distribution For Period From 09-01-2019 To 09-30-2019

istrict	Fund	Account	Description		Year	Period Revenue
				Repor	Report Total:	\$1,544,921.43
				Totals by Year:	2019	\$315,949.97
					2018	\$551,571.95
					2017	\$188,320.10
					2016	\$134,056.08
					2015	\$162,684.66
					2014	\$81,049.97
					2013	\$90,365.32
					2012	\$6,585.31
					2011	\$6,311.02
					2010	\$5,599.15
					2009	\$397.59
					2008	\$496.25
					2007	\$431.62
					2005	\$230.62
					2002	\$250.00

(End of Report)

1994

1983

\$100.00

\$521.82